



<u>PULLING</u> <u>POWER</u> This is the one. A truck that delivers an unbeaten 3.5 tonne towing capacity and an equally powerful 500Nm of torque\* – absolute power and performance.

Tough as they come, it leaves nothing behind, letting you take more to the worksite and more on the weekend.

holden.com.au/cars/colorado

### Massive 500Nm of Torque\*

When we say this is one powerful truck, we mean it. Think 500Nm\* of torque and 147kW of power when teamed with the 6-speed auto. Figures that leave others in the dust.

It works as hard as you do – simple as that. Enough grunt to take on any challenge. And when the going gets really tough, the Colorado's got your back every time with features such as Trailer Sway Control, Hill Start Assist and Descent Control System.^

### **Unbeaten 3.5 Tonne Towing**

That's seriously tough towing.
Unbeaten in its class. Just what
you need when hauling the most
extreme loads, from pulling a
bobcat to taking that hard-earned
dream boat down the coast.

Rigorously tested to stand up when it counts, the Colorado has got what it takes to get the job done. Whatever the conditions.





Inside, the Colorado takes care of you as much as it takes care of business.

What hits you is the level of technology and entertainment that lets you sit back and enjoy the drive.

holden.com.au/mylink

### Feature packed to keep you fully connected:

- MyLink infotainment system\*^
- 7" colour touchscreen\*
- Built-in app technology\*^
- Bluetooth® audio streaming^
- iPod® and auxiliary connectivity
- Siri® Eyes Free\*~
- Hands-free calling
- BringGo<sup>™</sup> satellite navigation<sup>^+#</sup>
- Pandora® Internet Radio^+
- Stitcher™ SmartRadio^+
- Rear View Camera\*

















<sup>\*</sup> Available on selected models only ^Certain devices may not be compatible with your Colorado's MyLink system. See holden.com.au/myholdenconnect for more details \* BringGo™ app purchased separately ¬Requires compatible iOS device. See apple.com.au for more details → Data plan rates apply

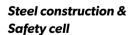




You, your mates, your family – that's the most critical cargo of all.

It's why the Colorado is engineered to help you avoid trouble and surround you with strength. To give you that level of safety and design you can count on when you need it most.

holden.com.au/colorado/safety



Colorado is built tough from within. It's body and frame are constructed from high strength steel and incorporates full-length frame rails. A safety cell gives maximum protection in a frontal or side collision – and maximum peace of mind for you and your passengers.

### **Trailer Sway Control**

Whether pulling a trailer or caravan, this cutting edge feature activates the brakes and reduces engine torque if it detects any towing instability; again, making your life safer behind the wheel.

# 5-Star ANCAP safety rating\*

The Colorado Crew Cab range comes with a maximum 5-star safety rating from the Australasian New Car Assessment Program (ANCAP). As safe as it gets.

# Rear View Camera & Rear Park Assist^

Take a load off your mind with features such as the Rear View Camera and Rear Park Assist. When you select reverse gear, the Rear View Camera gives you a clear picture of what's behind you, viewed on the large colour screen.



^ Rear View Camera and Rear Park Assist are available on selected models \* Crew cab models only



Colorado DX 4x4 Single Cab in Nitrate with Genuine Holden accessory steel tray



Colorado DX 4x4 Single Cab in Summit White with Genuine Holden accessory steel tray



The Colorado DX doesn't knock off until you do. Built for work, it comes with a Duramax 2 Diesel engine, teamed with a 6-speed manual transmission. The DX makes light work of towing with 3.5 tonnes for any job.

## Tough plus

Colorado DX proves that a workhorse doesn't have to compromise on features. Bluetooth® and iPod® connectivity are standard, as well as safety advances like Trailer Sway Control. Plus, there's air conditioning and electric windows to keep you cool and comfortable.

### DX equipment and features:

- 2.8L Duramax 2 Diesel engine Electronic Stability Control
- 6-speed manual transmission
- Bluetooth® connectivity
- USB input with iPod<sup>®</sup> connectivity
- Engine sump guard
- Oil life monitoring
- High ride height
- 16" steel wheels
- Front airbags for driver and passenger
- Full length curtain airbags

- Electronic Stability Control
   (ESC)
- Trailer Sway Control
- Hill Start Assist
- Front split bench seat
- Vinyl floor
- Air conditioning
- Power windows
- 4-speaker CD audio system with MP3 player connectivity
- 12V power outlet
- Flip keys (2)





Colorado LS 4x2 Crew Cab Pickup in Satin Steel Grey

Colorado LS 4x4 Single Cab Chassis in Black Sapphire

with Genuine Holden accessory steel tray

Haul all the gear you need to work – or welcome friends and family when it's time for a getaway. When you need a one-tonner that's tough all over – but with loads of technology and style – this is your truck.

#### Too easy

Rugged on the job but ready for the weekend. Life is easy inside the Colorado LS, with plenty of stretch-out room and a level of technology you might not expect, headlined by MyLink infotainment. Add the optional 6-speed automatic transmission with active select, and you know wherever you choose to go it's going to be even easier to get there.

#### LS delivers all DX standard features plus:

- Optional 6-speed automatic transmission with Active Select
- Holden MyLink\* infotainment system with smartphone app integration
- 7" colour touch screen
- Cruise Control
- Multifunction steering wheel controls
- Leather wrap steering wheel
- Rear Park Assist(Pickup models only)

- Front seat Side Impact
- Airbags
- Hill Start Assist
- Descent Control System
- Body coloured exterior mirrors with side turn signal
- Power adjustable exterior mirrors
- Front bucket seats
- Vinyl floor (single & crew cab)
- 6-way adjustable driver seat
- 6 speakers(space & crew cab)



<sup>\*</sup> Certain devices may not be compatible with the vehicle's MyLink system. See holden.com.au/myholdenconnect for more details





Colorado LT 4x4 Crew Cab Pickup in Oceanic



Colorado LT 4x2 Crew Cab Pickup in Satin Steel Grey



Just like the Colorado, you give your all. So why wouldn't you want something with extra attitude. A can-do truck that shows your true strength of character. That's the Colorado LT.

#### Going beyond

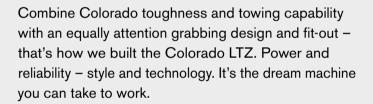
This is far from a knockabout truck. Inside, the MyLink infotainment system and multi-function steering wheel, cruise control and 6-speaker sound system set the tone. Outside, the sporty 16" alloy wheels and front fog lamps show your Colorado LT is an uncompromising choice. One that goes way beyond just getting the job done.

#### LT delivers all DX standard features plus:

- Optional 6 speed automatic transmission with Active Select
- Holden MyLink\* infotainment system with smartphone app integration
- 7" colour touch screen
- Cruise Control
- Multifunction steering wheel controls
- Leather wrap steering wheel
- 16" alloy wheels (5)
- Front fog lamps with chrome surround
- Rear Park Assist

- Front seat Side Impact
   Airbags
- Hill Start Assist
- Descent Control System
- Body coloured exterior mirrors with side turn signal
- Power adjustable exterior mirrors
- Front bucket seats
- Carpet floor
- 6-way adjustable driver seat
- 6 speakers

\* Certain devices may not be compatible with the vehicle's MyLink system. See holden.com.au/myholdenconnect for more details



### Seriously good

You might want to keep it all for yourself – but Colorado LTZ is perfect for mates and family too. And you've got that added satisfaction of knowing that this one includes 17" alloy wheels, electronic climate control, optional leather appointed seats (front heated) and soft tonneau as standard.

#### LTZ delivers all LT standard features plus:

- 17" alloy wheels (5)
- Comfort ride suspension
- Projector headlamps
- Chrome exterior mirrors with side turn signal
- Power adjustable and power folding exterior mirrors
- Chrome exterior and interior door handles
- Chrome rear bumper and tailgate handle
- Sunglasses holder
- LED tail lights
- Rear view camera
- Soft tonneau cover

- Alloy sports bar
- Side steps
- Electronic climate control
- Leather appointed seats
   (optional on 4x4 crew cab)
- 6-way electric adjustable drivers seat
- Front heated seats (matched with leather appointed seats option)
- Leather wrap gear knob (manual)
- Chrome gear selector (auto option)
- Luxury centre-console armrest



Colorado LTZ 4x4 Crew Cab in Satin Steel Grey



Colorado LTZ 4x4 Space Cab Pickup in Sizzle





Colorado Z71 in Orange Rock





Compromise nothing and take on everything.
Z71 is the pinnacle of the range. The perfect
balance of class-leading 3.5 tonne towing power
and design excellence. Sportier and edgier in every
way the Z71 stands up and stands out. This is the
one to be seen in when getting the job done.

#### **Sporty Performer**

Riding high on 18" arsenal grey metallic alloy wheels this is the complete sports package. The body coloured sailplane sports bar, integrated nudge bar, streamline soft tonneau cover and unique Z71 badging create a 'jaw dropping' presence on the road. Superbly refined, yet still rugged at heart, it is also fully loaded with the good stuff. Relaxing in your leather appointed heated seat you'll quickly appreciate the sophistication. This includes the MyLink 7" colour touchscreen with built-in apps\*, Siri® Eyes Free\*, rear view camera and Rear Park Assist.

### Z71 delivers all LTZ standard features plus:

- Leather appointed seats (front heated)
- 18" Arsenal Grey metallic alloy wheels (5)
- Sailplane sports bar
- Dark chrome masked headlamps
- Integrated nudge bar
- Black sport decals

- Black exterior mirrors with side turn signal
- Black mirror scalps
- Black door side mouldings
- Black door handles
- Black end gate handle
- Black rear step
- Streamline soft tonneau cover
- Roof rails
- \* Certain devices may not be compatible with the vehicle's MyLink system. See holden.com.au for more details
- + Requires compatible iOS device
- requires compatible 100 device



Colorado Z71 in Black Sapphire







FEATURES	Single Cab	Crew Cab chassis	pickup			Single Cab chassis		Space Cab chassis	pickup	Crew Cab chassis	pickup			
<b>FEAIURES</b>	4×2	4x2	4×2	4x2	4x2	4×4	4×4	4×4	4×4	4×4	4×4	4×4	4×4	4×4
	LS 4	LS 4	LS 4	LT 45	LTZ 4;	DX 4	LS 4	LS 4	LTZ 4	LS 4	LS 4	LT 4,	LTZ 4;	Z71 4
Engine and transmission														
2.8L 4-cylinder Duramax 2 Diesel	•	•	•	•	•	•	•	•	•	•	•	•	•	•
6-speed manual transmission	•	•	•	•	•	•	•	•	•	•	•	•	•	•
6-speed automatic transmission with active select	0	0	0	0	0		0	0	0	0	0	0	0	0
Limited Slip Differential (LSD)	•	•	•	•	•	•	•	•	•	•	•	•	•	•
Engine sump guard	•	•	•	•	•	•	•	•	•	•	•	•	•	•
Safety and handling														
Front airbags for driver and front passenger	•	•	•	•	•	•	•	•	•	•	•	•	•	•
Front seat Side Impact Airbags	•	•	•	•	•		•	•	•	•	•	•	•	•
Full length side curtain airbags	•	•	•	•	•	•	•	•	•	•	•	•	•	•
Front disc brakes	•	•	•	•	•	•	•	•	•	•	•	•	•	•
High ride height	•	•	•	•	•	•	•	•	•	•	•	•	•	•
Independent double wishbone, coil spring front suspension	•	•	•	•	•	•	•	•	•	•	•	•	•	•
Leaf spring rear suspension	•	•	•	•	•	•	•	•	•	•	•	•	•	•
Electronic Stability Control (ESC) incorporating:  - Anti-lock Braking System (ABS)  - Electronic Brakeforce Distribution (EBD)  - Traction Control System (TCS)  - Hill Start Assist  - Trailer Sway Control	•	•	•	•	•	•	•	•	•	•	•	•	•	•
Descent Control System	•	•	•	•	•		•	•	•	•	•			
Guard frame window protector			•	•							•	•		
Power steering	•	•	•	•	•	•	•	•	•	•	•	•	•	•
Front seatbelt pretensioners with load limiters	•	•	•	•	•	•	•	•	•	•	•	•	•	•
Front seatbelt sash height adjust	•	•	•	•	•	•	•	•	•	•	•	•	•	•
Rear 3-point lap sash seatbelts		•	•	•	•			•	•	•	•	•	•	•
Front centre lap seatbelt						•								_
Driver seatbelt warning lamp and tone	•					•	•	•	•					
Driver and front passenger seatbelt warning lamp and tone		•	•	•	•					•	•	•	•	•
Rear seat child restraint anchor points (3)		•	•	•	•					•	•	•	•	•
ISOFIX child restraint anchor point		•	•	•	•					•	•	•	•	•
Security														
Alarm	•	_	_	•	•	_		_		_				_
Remote keyless entry	•	_	_	_	•	•	_	•	•		_	•	_	
Tailgate lock		_	•	•	•	_		•	•		•	•	_	•
Engine immobiliser		_	_	•	•			•	_			_		
Flip keys (2)	•	•	_	•	•		_		•		_	•	_	-
								•	_					
Wheels										_				
16" × 6.5" steel wheels 245/70 R16 111S tyres (4)	•	•	•			•	•	•		•	•			
16" × 6.5" alloy wheels 245/70 R16 111S tyres (4)				•								•		
17" × 7" alloy wheel 255/65 R17 110S tyres (4)					•				•				•	
18" × 7.5" Arsenal Grey alloy wheel 265/60 R18 110T tyre (5)														•
16" × 6.5" steel spare wheel 245/70 R16 111S tyre	•	•	•			•	•	•		•	•			
16" × 6.5" alloy spare wheel 245/70 R16 111S tyre				•								•		
17" × 7" alloy spare wheel 255/65 R17 110S tyre					•				•				•	
Holden endorsed 16" All Terrain Tyre (dealer fit at extra cost)	0	0	0	0		0	0	0		0	0	0		
Exterior														
Automatic off headlights	•	•	•	•	•	•	•	•	•	•	•	•	•	•
Halogen headlights	•	•	•	•		•	•	•		•	•	•		
Halogen projector headlights, manual levelling					•				•				•	•
Sports styled dark headlamps														•
Front fog lamps with chrome surround				•	•				•			•	•	•
Tow hook – front (2)	•	•	•	•	•	•	•	•	•	•	•	•	•	•
Front mudflaps	•	•				•	•	•						
Front and rear mudflaps			•	•	•				•	•	•	•	•	•
Plack autorian dear handles														

Black exterior door handles

• Standard • Optional * Maximum figures as per ECE regulations	Cab	ab				Cab		Cab		ab				
† Requires compatible iOS device  † BringGo Navigation app must be purchased separately  ^Where compatible. See holden.com.au/myholdenconnect for a list	Single Cab chassis	Crew Cab chassis	pickup			Single Cab chassis		Space Cab chassis	pickup	Crew Cab chassis	pickup			
of compatible devices ~Vehicle must be stationary	4x2	4x2	4x2	4x2	4x2	4×4	4×4	4x4	4×4	4×4	4×4	4×4	4×4	4×4
	P	LS	P	占	LTZ	X	LS	LS	LTZ	LS	PS	ᆸ	LTZ	Z71
Exterior continued	•	•	•				•	•				•		
Body coloured exterior door handles  Body coloured exterior door handles with chrome strip	_	•	•	•	•			•	•	•	•		•	
Black exterior mirrors						•								
Black exterior mirrors with side turn signal	_													•
Body coloured exterior mirrors with side turn signal		•	•	•			•	•		•	•	•		
Chrome exterior mirrors with side turn signal					•				•				•	
Deflector integrated into front bumper														•
Body coloured front bumper	•	•	•	•	•	•	•	•	•	•	•	•	•	•
Black rear bumper with step			•	•							•	•		•
Chrome rear bumper with step					•				•				•	
Body coloured tailgate handle			•	•							•	•		
Chrome tailgate handle					•				•				•	
Black tailgate handle														•
LED tail lights					•				•				•	•
Soft tonneau cover					•				•				•	
Streamline soft tonneau														•
Alloy sports bar					•				•				•	
Sailplane sports bar														•
Side steps					•				•				•	•
Decal Package: bonnet, sports bar and tail gate														•
Roof rails														•
Driver											_	_		_
Bluetooth® connectivity  MyLink infotainment system featuring:	•	•	-	_	•	•	•	•	•	•	•	•	•	•
- 7" colour touch screen - Smartphone app integration - Siri® Eyes Free mode† - Satellite navigation compatibility# - Handsfree calling^ - Watch movies off a USB~									•					
- Water movies on a OSB  Cruise control		_	_	_										
Driver's foot rest	•	•	•	•	•	•	•	•	•	•	•	•	•	•
Reverse Park Camera					•				•				•	•
Rear Park Assist	_		•	•	•				•		•	•	•	•
Multifunction driver information display featuring: Average fuel consumption, Average speed, Battery voltage, Distance to empty, Instantaneous fuel consumption, Digital speedometer, Odometer, Oil life monitoring, Speed warning, Trip meter	•	•	•	•	•	•	•	•	•	•	•	•	•	•
Ice blue illuminated cluster	•	•	•	•	•	•	•	•	•	•	•	•	•	•
Power adjustable exterior mirrors	•	•	•	•			•	•		•	•	•		
Power adjustable and power folding exterior mirrors					•				•				•	•
Steering wheel height adjust	•	•	•	•	•		•	•	•	•	•	•	•	•
Multifunction steering wheel controls featuring:  - Bluetooth®  - Cruise control  - Audio controls	•	•	•	•	•		•	•	•	•	•	•	•	•
Leather wrap steering wheel	•	•	•	•	•		•	•	•	•	•	•	•	•
Leather wrap gear knob (manual)					•				•				•	•
Chrome gear selector (automatic)					•				•				•	•
Variable intermittent wipers	•	•	•	•	•	•	•	•	•	•	•	•	•	•
Rear window demister		•	•	•	•			•	•	•	•	•	•	•
Entertainment														
Speaker: Quantity	4	6	6	6	6	4	4	6	6	6	6	6	6	6
Steering wheel mounted audio controls	•	•	•	•	•	7	•	•	•	•	•	•		•
USB input with iPod® connectivity	•	•	•	•	•	•	•	•	•	•	•	•	•	•
Auxiliary input	_	-	-	-	-				_					
	•	•	•	•	•	•	•	•	•	•	•	•	•	•
Roof mounted antenna	•	•	•	•	•	•	•	•	•	•	•	•	•	•

FEATURES	Single Cab chassis	Crew Cab	pickup			Single Cab chassis		Space Cab	pickup	Crew Cab chassis	pickup			
	4x2	4x2	4x2	4x2	4x2	4×4	4×4	4x4	4×4	4×4	4x4	4×4	4×4	4x4
	S	S	S	ㅂ	ZII	ă	S	S	ZIJ	S	S	5	LTZ	Z71
Seating														
Cloth seat trim	•	•	•	•	•	•	•	•	•	•	•	•	•	
Leather appointed seat trim													0	•
Front heated seats (paired with leather appointed seat trim)													0	•
Front split bench seat						•								
Front bucket seats	•	•	•	•	•		•	•	•	•	•	•	•	•
4-way adjustable driver seat						•								
6-way adjustable drivers seat	•	•	•	•			•	•		•	•	•		
6-way electric adjustable drivers seat					•				•				•	•
4-way adjustable front passenger seat	•						•	•	•					
6-way adjustable front passenger seat		•	•	•	•					•	•	•	•	•
Two rear folding jump seats								•	•					
Head restraints – Driver and front passenger	•	•	•	•	•	•	•	•	•	•	•	•	•	•
Head restraints - Three rear passengers		•	•	•	•					•	•	•	•	•
Rear seat centre armrest		•	•	•	•					•	•	•	•	•
Cabin comfort														
Air conditioning with pollen filter	•	•	•	•	•	•	•	•	•	•	•	•	•	•
Electronic climate control					•				•				•	•
Power windows, with express driver up and down	•	•	•	•	•	•	•	•	•	•	•	•	•	•
Dual front reading lamps		•	•	•	•			•	•	•	•	•	•	•
Centre dome lamp	•	•	•	•	•	•	•	•	•	•	•	•	•	•
Two 12 volt power outlets in centre dash (one in DX)	•	•	•	•	•	•	•	•	•	•	•	•	•	•
12 volt power outlet in rear of centre console		•	•	•	•					•	•	•	•	•
Vanity mirror on front passenger sunvisor with cover	•	•	•	•	•		•	•	•	•	•	•	•	•
Chrome interior door handles					•				•				•	•
Driver and front passenger pillar assist handle	•	•	•	•	•	•	•	•	•	•	•	•	•	•
Front passenger overhead assist handle	•	•	•	•	•		•	•	•	•	•	•	•	•
Rear passenger overhead assist handles		•	•	•	•					•	•	•	•	•
Floor covering – vinyl	•	•	•			•	•			•	•			
Floor covering – carpet				•	•			•	•			•	•	•
Luxury centre-console armrest					•				•				•	•
Storage and Cargo														
Front dual cup holders in dash	•	•	•	•	•	•	•	•	•	•	•	•	•	•
Front dual cup holders in centre console	•	•	•	•	•		•	•	•	•	•	•	•	•
Rear cup holder								•	•					
Dual glovebox	•	•	•	•	•	•	•	•	•	•	•	•	•	•
Door pockets with integrated bottle storage	•	•	•	•	•	•	•	•	•	•	•	•	•	•
Upper dash storage compartment						•								
Upper dash storage compartment with lid	•	•	•	•	•		•	•	•	•	•	•	•	•
Rear seats with 60/40 split fold base and under seat storage		•	•	•	•					•	•	•	•	•
Driver and front passenger seat back pocket					•				•				•	•
Coat hooks (2)		•	•	•	•					•	•	•	•	•

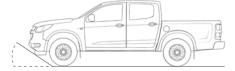
Sunglasses holder

Standard Optional

# **TECHNICAL SPECIFICATIONS**

#### 2.8L Duramax 2 Diesel

2.02 5							
2.8L do cylinder	4-cylinder common rail injection Duran	nax 2 Diesel with 4 valves per					
2776							
16:5:1							
94 × 10							
147 @ 3							
440 @ 9 - manua	500 @ 2000rpm – automatic						
6-speed	6-speed automatic						
4.02	4.06						
2.21	2.37						
1.46	1.55						
1.00	1.16						
0.76	0.85						
0.59	0.67						
3.63	3.20						
3.73	3.42						
2.62 : 1							
1:1							
76							
Diesel							
Traction	iking System (ABS), Electronic Brakefo CS), Decent Control System (DCS) (e Trailer Sway Control (TSC)						
Front di	5						
300							
295							
1570							
12.7							
	e fly 4x4, models only)						
Indeper Leaf spi	one, coil spring front suspension						
Rack an							
service 9 month	The complimentary inspection is due at 3000km or 3 months (whichever occurs first). The first service is due at 15,000km or 9 months (whichever occurs first) and then every 15,000km or 9 months (whichever occurs first) since the last service. Additional services may be required under certain driving conditions such as when towing (refer to Owner's Handbook)						
Approac	Departure Angle (°)	Ramp breakover angle (°)					
30	22#	23#					
service 9 month under c	or 9 months (whichever occurs first) a s first) since the last service. Additiona ions such as when towing (refer to Ow Departure Angle (°)	and then every 19 al services may b vner's Handbool Ramp break					







Approach angle Departure angle

Ramp breakover angle

# **BODY STYLES**

Single Cab		4x2	4x4
	Chassis	LS	DX, LS
Space Cab			
	Chassis	-	LS
	Pickup	-	LTZ
Crew Cab			
	Chassis	LS	LS
	Pickup	LS, LT, LTZ	LS, LT, LTZ, Z71

# **WEIGHTS**

	4x2			4x4								
	2.8L Du	2.8L Duramax 2 Diesel						2.8L Duramax 2 Diesel				
Gross Vehicle Mass (GVM) (kg)	3150 (LT	Z and Z71	3150 (LTZ and Z71 models: 2950)									
Gross Combined Mass (GCM) (kg)	6000		6000									
Payload*	Please re	efer to the v	ehicle load c	alculator on	n the inside back page of this brochure							
Wade Depth (mm)	600				600							
Tow ball load (kg)^	350				350							
Towing Mass* (kg)												
Braked	3500		3500									
Unbraked	750			750								
Curb Mass (kg)	Chassis	Chassis <sup>+</sup> Pickup				+	Pickup					
Single Cab	Man	Auto	Man	Auto	Man	Auto	Man	Auto				
DX	_	-	_	-	1773	-	-	-				
LS	1680	1673	-	-	1782	1775						
Space Cab												
LS	_	-	_	-	1877	1870	-	-				
LTZ	_	-	_	-	-	-	2082	207				
Crew Cab												
LS	1842	1835	1984	1977	1944	1937	2086	2079				
LT	_	-	1976	1969	-	-	2071	206				
LTZ	-	-	2024	2017	-	_	2126	2119				
Z71	_	-	_	-	-	-	2154	2147				
Axle load limits												
Front	1450	1450										
Rear	1850 (LT	1850 (LTZ and Z71 models: 1650)										

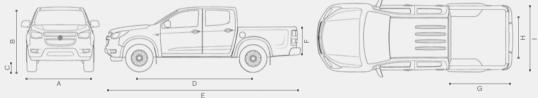
<sup>\*</sup> Please refer to inside back page of this brochure for vehicle loading calculator ^ Maximum load with braked trailer + Kerb Mass for chassis variants without optional tray

# **VEHICLE DIMENSIONS**

Single Cab exterior dimensions (mm)	Α	В	С	D	E	F	G	Н	1
Chassis	1882	1802	210	3096	5083	_	_	-	-
		A		D E					
Space Cab exterior dimensions (mm)	Α	В	С	D	E	F	G	н	I
Chassis	1882	1780	210	3096	5083	_	_	-	_
Pickup	1882	1780	210	3096	5347	466	1795	1122	1534
		A		D E					G
Crew Cab exterior dimensions (mm)	Α	В	С	D	E	F	G	Н	I
Chassis	1882	1780	210	3096	5083	-	-	-	-
Pickup	1882	1780	210	3096	5347	466	1484	1122	1534
A body width B height C ground clearance D wheelbase E length									

E length
F tray height
G tray length
H tray width btw. arches

I tray width



Interior dimensions (mm)	Front Headroom	Rear Headroom	Front Legroom	Rear Legroom	Front Shoulder Room	Rear Shoulder Room
Single Cab	1014	-	1049	_	1462	_
Space Cab	1005	950	1049	739	1458	1481
Crew Cab	1005	973	1049	914	1458	1450



# **COLOUR AND TRIM**

#### **EXTERIOR COLOURS**







Sizzle



Black Sapphire\*



Nitrate\*



Satin Steel Grey\*



Oceanic\*



Blue Mountain\*



Orange Rock\*


# **COLOUR AND TRIM**


#### **EXTERIOR COLOURS AND TRIMS**


LATERIOR COLOURS AND TRINIS									
	EXTE	RIOR C	COLOU	R					INTERIOR TRIM
	SOLIE	)	PRES	TIGE*					
			* •		.ey*		*_		
	White		apphir		teel Gr	*0	ountair	Rock*	
MODEL	Summit White	Sizzle	Black Sapphire*	Nitrate*	Satin Steel Grey*	Oceanic*	Blue Mountain*	Orange Rock*	
4X2		0)	Ш						
4,72									
LS/LT	•		•	•	•				Dark Ash Grey Cloth
LTZ	•	•	•	•	•	•	•	•	Dark Ash Grey Cloth
4X4									
DX	•	•	•	•	•	•	•		Very Dark Ash Grey Cloth
LS/LT	•	•	•	•	•	•	•		Dark Ash Grey Cloth
LTZ	•	•	•	•	•	•	•	•	Dark Ash Grey Cloth
LTZ	0	0	0	0	0	0	0	0	Two Tone Meridian Leather (4x4 Crew Cab only)
<b>Z71</b>	•	•	•		•			•	Two Tone Meridian Leather

### SEAT TRIM









<sup>\*</sup> Prestige paints are available at an additional cost and certain colours may not be available from time to time.

Variations between colours shown and actual paint colours/interior trim colours may occur due to the printing process. Actual vehicle colours may appear different under certain light conditions. Trim patterns are not to scale. Indicative only. Customers are encouraged to contact their Holden Dealer for current colour availability.

# **CAPACITY CALCULATOR**

#### **HOW TO CALCULATE YOUR SAFE DRIVING LOAD**

You should read the following carefully, as the concepts explained could significantly influence the Colorado model you choose.

Safe operation of a light commercial vehicle demands careful attention to two vital aspects of loading: balance and safe operating limits. A vehicle that is overloaded or carries unbalanced loads, will experience reduced life due to the excess demands placed on its frame, transmission, axles, hubs and tyres.

#### CAB CHASSIS RECOMMENDED BODY LENGTHS

When fitting a custom built body, Holden recommends maximum allowable lengths# that will support the application of the Holden tow bar and ensure the rear axle capacity is not exceeded. Excess overhang must also be avoided as it can affect vehicle balance and road holding, as well as departure angles.

When fitting a body or tray to a Colorado Cab chassis model, your Holden Sales Consultant can advise whether the fitment proposed is compliant with vehicle and transport regulations in your state

Generally speaking, your Holden Colorado must be correctly specified for its intended application. Inappropriate modifications to the standard vehicle specification may result in overloading which can affect:

- vehicle performance and safety
- your New Vehicle Warranty to the extent that Holden considers it impacts upon the specifications and quality of your vehicle

Always discuss your intentions with your Holden Sales Consultant.

#### FRONT AND REAR AXLE LOADS

Front and rear axle load limits ensure your Colorado's axles have sufficient strength to carry the total weight of the vehicle's body and mechanicals - along with cargo, accessories, tow ball load and passengers - and still retain a considerable capacity safety margin to cope with weight transfer as the vehicle brakes, accelerates, rolls in corners and goes over bumps.

The maximum allowable front axle load is 1450kg.

The maximum allowable rear axle load is 1850kg (LTZ and Z71 models: 1650kg).

#### **GROSS VEHICLE MASS (GVM)**

Gross Vehicle Mass or 'GVM' is the maximum laden mass of the vehicle

It is based on design factors that include:

- strength of the vehicle frame

The maximum GVM for all Colorado models is 3150kg except LTZ and Z71 models which are rated at 2950kg (which can not be exceeded).

#### TOWING AND GROSS COMBINED MASS (GCM)

The GCM is a maximum total mass for vehicle, payload and braked trailer combined. The maximum towing capacity may require the vehicle load to be reduced to ensure the GCM limit for the vehicle is not exceeded.

- The maximum GCM for the 2.8L Duramax Turbo Diesel is 6000kg (which cannot be exceeded)

### **KERB MASS**

Kerb Mass is the weight of the vehicle with standard equipment when it is unoccupied. unladen and has its fuel tank and all other fluid reservoirs filled to their nominated capacity.

Optional accessories and cargo carrying devices – for example, the tray body for Colorado Cab chassis models - are excluded from the Kerb Mass calculation.

Kerb Mass figures for the various Colorado models, engine and drive variants are provided in the technical specifications section of this brochure.

#### **PAYLOAD**

Payload is the total mass the finished vehicle is permitted to carry, and is calculated by subtracting the vehicle's Kerb Mass from the Gross Vehicle Mass. Payload includes the mass of the driver, any passengers, options or accessories, including the tray or customised body as well as the cargo.

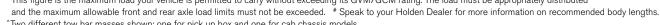
#### Vehicle Loading Calculator – Not Towing

Vehicle:		
Gross Vehicle Mass (0	kg	
less Kerb Mass:	(refer to weights table in brochure)	kg
less All Occupants		kg
less Mass of any optional a	ccessories (if fitted to	vehicle)
Tow Bar Package:		kg
Canopy:		kg
Cargo Mat:		kg
Fitted Body/Tray:		kg
Other:		kg
Other:		kg
= Remaining Load Ca	apacity*:	kg

= Remaining Load	d Capacity*:	kg		
Vehicle Load Co	ılculator – Towing		Example 1 Light Towing 1000kg Trailer	Example 2 Heavy Towing 3500kg Trailer
Vehicle:			2.8L 4x4 LS Space Cab Chassis Auto	2.8L 4x2 LTZ Crew Cab Pickup Auto
Gross Combined I	Mass (GCM):	kg	6000 kg	6000 kg
less Trailer Axle Load:	(Total Trailer mass less tow ball load)	kg	900 kg	3000 kg
= Total	(NOTE: This value must not exceed the GVM of 3150kg (2950kg for LTZ and Z71 models). If this value is greater you must use the applicable GVM to continue calculating the Colorado's remaining load capacity.)	kg	3150 kg	2950 kg
less: Kerb Mass:	(refer to weights table in brochure)	kg	1870 kg	2017 kg
less: Tow Ball Load:	(refer to towing section of owners handbook)	kg	100 kg	350 kg
less: All Occupants:		kg	160 kg	160 kg
less: Mass of any option	al accessories (if fitte	d to vehicle)		
Tow Bar Package:		kg	34 <sup>^</sup> kg	30 <sup>^</sup> kg
Canopy:		kg		58 kg
Fitted Body/Tray:		kg	135 kg	
Other:		kg		
Other:		kg		
= Remaining Load	d Capacity*:	kg	851 kg	335 kg

<sup>\*</sup> This figure is the maximum load your vehicle is permitted to carry without exceeding its GVM/GCM rating. The load must be appropriately distributed

<sup>^</sup>Two different tow bar masses shown; one for pick up box and one for cab chassis models.





# **AUSTRALIA'S BIGGEST CAPPED PRICE SERVICING PROGRAM**

Every Holden comes with Lifetime Capped Price Servicing. For the entire ownership of your Holden, you will know exactly what your standard services will cost, before you even drop off your car. This gives you complete peace of mind that the price of your scheduled service will never be more than you expect.

What's more, Holden's Lifetime Capped Price Servicing program isn't just for new vehicles, it includes every Holden ever built - dating back to 1948! It's Australia's biggest Capped Price Servicing program and just another reason to feel good about owning a Holden.



# NO SURPRISES, NO UNCERTAINTY, NO WORRIES.

IUST WHAT YOU WOULD EXPECT FROM HOLDEN PROFESSIONAL CARE.

There's nothing more exciting than buying a new car. And Holden provides a complete After Sales program to make sure you not only feel good about your new Holden now, but also in the years to come. So whether you're looking to add that 'personal touch' with Genuine

Parts & Accessories, or seeking peace of mind with Holden Professional Care's Lifetime Capped Price Servicing^, you can be assured that you're being looked after by Holden trained experts that operate in one of Australia's largest service networks.



# **CAPPED PRICE SERVICING**

Every Holden comes with Lifetime Capped Price Servicing. This gives you complete peace of mind and no uncertainty for the life of your vehicle.



#### **ACCESSORIES & PARTS**

Give your Holden a personal touch by choosing from our range of Genuine Holden Parts and Accessories, exclusively at Holden Dealers.



#### WARRANTY

Holden's New Vehicle Warranty\* applies from the day your vehicle is first registered. Holden approved and Genuine Accessories and parts are also covered.



#### **ROADSIDE**

To ensure your Holden delivers you an uninterrupted driving experience, your vehicle comes with one year of Standard Roadside Assistance.



# **CUSTOMER CARE**

Holden Customer Care is available to answer any questions. Call 1800 033 349. 8am - 7pm Mon-Fri, 9am - 1pm on Sat (AEST). holdencustomercare@gm.com



#### **RENTAL**

At highly competitive prices, Holden Rental will keep you on the road with the latest high quality, low KM models.

### TO FIND OUT MORE VISIT WWW.HOLDEN.COM.AU/OWNERSHIP

^Subject to Lifetime Capped Price Service terms and conditions. See holden.com.au for details and to obtain a quote.
\*Our goods come with guarantees that cannot be excluded under the Australian Consumer Law. You are entitled to a replacement or refund for a major failure and compensation for any other reasonably foreseeable loss or damage. You are also entitled to have the goods repaired or replaced if the goods fail to be of acceptable quality and the failure does not amount to a major failure.

