


ESP® is a registered trademark of Daimler Chrysler AG. Bluetooth® is a registered trademark and logo of Bluetooth SIG, Inc.

A word about this catalogue. We have tried to make this catalogue as comprehensive and factual as possible. However, since the time of printing some of the information you'll find here may have been updated. Also, some of the equipment shown or described through this catalogue may have been changed and / or is available at extra cost. Further, GM Holden Ltd ABN 84 006 893 232, reserves the right to make changes at any time without notice, in prices, colours, materials, equipment and models. Your Holden Dealer has details, and before ordering, you should ask them to bring you up to date. No Holden Dealer or other person is authorised or permitted to give or make any statement, assertion or undertaking on the quality, performance characteristics, descriptions or fitness for any purpose of any Holden product which is at variance with any written statement, assertion or undertaking on any of these subjects given or made by GM Holden Ltd in its published sales literature, and GM Holden Ltd does not accept any liability for any such unauthorised action. GM Holden Ltd has authorised Dealers in many parts of Australia for the sale of service parts and the provision of service to owners of Holden's products. Every endeavour is made to ensure that such Dealers carry adequate stocks of service parts, but GM Holden Ltd doesn't make any promise other than that contained in the New Vehicle Warranty given by GM Holden Ltd hat such parts or service facilities will be available at any specific location or at any particular time. Express warranties offered for Holden products are subject to the conditions set out in all vehicle handbooks. Details also available from GM Holden Ltd on request. Copyright GM Holden Ltd. May 2008. emerystudio COMVE0408 AD12572



















Safety

Safety in numbers, and large numbers at that. Commodore's advanced new multi-layered driver defence system surrounds you – literally – with state-of-the-art active and passive safety features. The former to help prevent collisions; the latter to help prevent injury in the event of a collision.

Active safety

Up to 200 times a second – that's how often the Commodore's active safety systems monitor on-road dynamics. Everything from the vehicle's speed, lateral acceleration and rotation, to the steering wheel angle and brake force you apply.

When normal tolerances are exceeded, one or more of the following systems initiate integrated – non-intrusive – counter measures to help ensure you retain maximum control of the vehicle.

Co-ordination of active safety features Be it from the Electronic Stability Program (ESP®) for turning and cornering. The Traction Control System (TCS) that minimises slip when accelerating. Or the Anti-lock Braking System (ABS) with Electronic Brake Assistance (EBA) and Electronic Brakeforce Distribution (EBD) that helps you stop quickly with maximum control. You can expect 360° support from the Commodore's integrated active safety systems.

ESP® Electronic Stability Program
ESP® constantly compares the vehicle's
movements with the steering wheel
angle to determine if the vehicle
is moving in the direction you intend.
If skidding appears imminent, ESP®
applies brake pressure to individual
wheels as appropriate and, if necessary,
trims engine power. This dramatically
increases turning and cornering safety,
especially in 'evasive action' situations.

TCS Traction Control System
Designed to minimise slippage during acceleration, TCS recognises if either rear wheel has insufficient grip and adjusts drive force and brakeforce accordingly. It reduces wheelspin when accelerating on wet and icy roads, and also in 'split' conditions, such as when a vehicle has two wheels on bitumen and two on a gravel verge.

ABS Anti-lock Braking System
If wheel 'lock up' is detected under
forceful braking, ABS momentarily
reduces brake pressure at the affected
wheel. This improves braking efficiency
- reducing stopping distances on most
surfaces – and helps maintain steering
control to ensure the vehicle remains
directionally stable.

EBA Electronic Brake Assist
In emergency braking situations, few
drivers actually press the brake pedal
firmly enough to achieve maximum
braking performance. EBA is designed
to sense how fast you press the brake
pedal in an emergency, and maximise
braking pressure to optimise braking
performance.

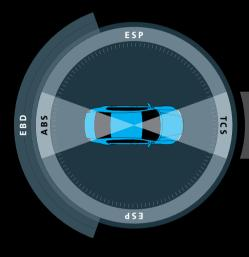
Stopping distance with

EBA, EBD and ABS

EBD Electronic Brakeforce Distribution When a vehicle brakes, weight transfers to the front wheels. By regulating the brakeforce applied to each wheel, EBD ensures optimal balance between front and rear brakes, which helps minimise stopping distances.

Stopping distance

unassiste



So what if...
You have to avoid an unexpected obstacle in the road, end up with two wheels on the gravel verge, and then need to brake suddenly.

•

ESP® brakes the left rear wheel momentarily to avoid understeer.

TCS reduces torque to the left rear wheel to reduce slip.

ESP® brakes the right front wheel momentarily and reduces engine power to correct oversteer. Sensing an emergency stop, EBA initiates maximum brakeforce, ABS maximises brake efficiency and EBD maintains optimal front/rear brake balance.

EBA triggers

ABS sooner

Stopping distance will depend on road surface and vehicle load conditions

Stopping distance

with ABS only

Passive safety

A collision is a contest between impact energy and your vehicle's safety features. You want everything possible on your side.

That's why the Commodore features Holden's Adaptive Occupant Restraint System – which includes dual-stage front airbags, side and curtain airbags – as well as multiple load paths to help channel impact energies and a safety cell reinforced with ultra high strength steel.

Most impressive of all, in a frontal crash, the Commodore can automatically initiate and co-ordinate all on-board passive safety measures in an incredible 90 milliseconds (ms) – about the time it takes to snap your fingers.

Co-ordination of passive safety features
To help protect occupants from
collision forces, Holden's Adaptive
Occupant Restraint System uses
forward and side sensors to detect
the severity and direction of a collision,
triggering the appropriate passive


safety measures

Safety cell, crumple zones and load paths In frontal and rear collisions in

In frontal and rear collisions, impact energy is absorbed by crumple zones and channelled away from the driver and occupants via multiple load paths.

The Commodore's Multiple load path strategies are also integral to side impact protection, as is the vehicle's safety cell. Strategically reinforced with steel seven times stronger than your average steel, it offers protection against passenger safety cell intrusion.

- crash sensors
- 1 driver's front airbag2 passenger's front airbag
- 3 side impact airbags
- 4 curtain airbags
- 5 front crumple zone
- 6 passenger safety cell7 rear crumple zone



Pyrotechnic seatbelt pretensioners
When an impact of sufficient severity is detected, small explosive charges force the front seatbelt buckles towards the cabin floor. This tightens the seatbelts and helps hold both

driver and front passenger firmly

against their seats.

0 - 20ms

<u>Dual-stage front airbags</u>
For maximum protection in certain frontal collisions, the front airbags for driver and front passenger inflate in two stages, according to the impact severity and their respective seat positions.

60 - 65ms

The 60 litre driver airbag can fully inflate in 45 milliseconds. The front passenger airbag, which is oversized, can inflate to a full 125 litres in just 55 milliseconds

Curtain and side impact airbags
Side curtain airbags help provide head
and upper body protection for front
passengers and left and right rear
passengers in certain side-on collisions.
Side impact airbags help provide
additional chest and thorax protection
for the driver and front passenger.



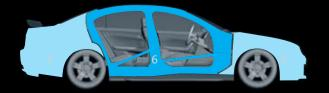
45 - 55ms

Load limiters
The seatbelts incorporate a load limiting system that helps control the level of force applied to an occupant during an accident. This in turn helps reduce seatbelt related injury.

85ms +

Steering and brake pedal safety
In severe frontal impacts, the steering
column can collapse and to help
prevent leg injury, the brake pedal
can detach.

Emergency shutdown
Following a collision where airbags
or seatbelt pretensioners have
deployed, on-board safety systems will
turn off the engine and fuel pump,
unlock the doors, and turn the hazard
and interior lights on, if battery power
is available.







Technology

Innovation comes in all shapes and sizes in the Commodore. From the futuristic component synchronisation and optional on-board telematics, to the sublime convenience of integrated Bluetooth® mobile phone connectivity.

Technology, not for technology's sake, but for you - the driver. To help protect you and your investment. Make it easier for you to get from journey's start to end. And to create a driving experience richer and more rewarding than ever before.

Read on, you'll get the idea. Then factor in the Commodore's price tag. This is not only an incredibly smart vehicle, it's an extremely smart choice of vehicle.

Holden Assist telematics Optional as an accessory on all models, telematics enables vehicles to send and receive data – and have their position pinpointed at any time

– via integrated GSM mobile phone network and global positioning satellite technology.

Owners of telematics-equipped vehicles can take advantage of Holden Assist, a subscription-based interactive security system that provides on-board assistance 24/7.

Holden Assist Ultra

- All Secure level features, plus: - If an airbag is deployed, the system notifies an operator who will attempt to speak with the driver. If there is no response, emergency services
- are notified. - If keys are locked in the vehicle, an operator can validate the owner's identity, then unlock the doors remotely.
- In an emergency, the driver can press the SOS button to speak with an operator, who will locate the vehicle
- and send emergency services if required.

 If roadside assistance is required, on the press of a button the vehicle is located and assistance despatched.
- If the vehicle battery is low, the system notifies an operator who will attempt to speak with the driver.

GM FleetView Designed for businesses with on-the-road employees, fleet telematics are designed to increase driver and fleet manager productivity, while encouraging better driver behaviour and greater adherence to occupational health and safety practices. For full details on fleet telematics. call GM Fleet Customer Assistance on 1300 559 696.



Turn-by-turn satellite navigation is optional on Omega, SV6 and SS models. Operated via the scroll wheel and buttons mounted on the steering wheel, the system provides visual directions via the centre driver display and audible directions via the vehicle's audio system. The SS V-Series has the option of full mapping via the colour LCD screen located in the vehicle's centre console



Standard across all models, the on-board trip computer is controlled via the scroll wheel and buttons mounted on the steering wheel. Trip data is shown on the electronic driver display. Depending upon your preferences, the information displayed can include: trip distance

- - average speed average fuel usage
 - distance to go
 - time to go
 - range
 - odometer reading
 - speed
 - overspeed warnings (visual and audible)
 - underspeed warnings (visual and audible)
 - rest reminders every two hours of driving time

It is even possible to track two trips simultaneously, for example a short day trip within a long interstate trip.



All models let you tailor a range of vehicle functions to your individual liking, including:

- Departure lighting: when locking your vehicle remotely at night, the headlamps will remain on and turn off automatically after 30, 60, 90 or 180 seconds.
- Approach lighting: when unlocking your vehicle remotely, the headlamps can automatically come on for 60 seconds, or not at all.
- Multi-stage unlocking: when unlocking your vehicle remotely, you can have all four doors unlock at once, or the driver's door on the first press and the remaining doors on the second.

All models come with two priority keys, which store individual driver preferences, such as trip computer display options, personalisation settings and radio station presets. Your preferred settings take effect the moment you unlock your car remotely.

Component synchronisation

To deter theft, the audio system, instrument cluster and other key components are electronically synchronised to the vehicle in which they were originally fitted.

Night panel

At night, interior lighting can be dimmed to leave only the speedometer illuminated. Should your attention be required, the relevant instrument lights up. This reduces driver distraction and fatigue, making it perfect for night driving in the country.



Integrated Bluetooth® technology lets you take and make calls, hands-free, at the touch of a button with compatible mobile phones. The controls are conveniently mounted on your steering wheel, the microphone is housed in the roof console, and the call is heard over the audio system – which automatically mutes whatever is playing at the time. No wires. No cradles. No headsets. Bluetooth® is standard on SV6, SS and SS V-Series and optional on Omega.

Certain mobile phones may not be compatible with the vehicle's Bluetooth® system. Check with your Holden Dealer to determine your phone's compatibility



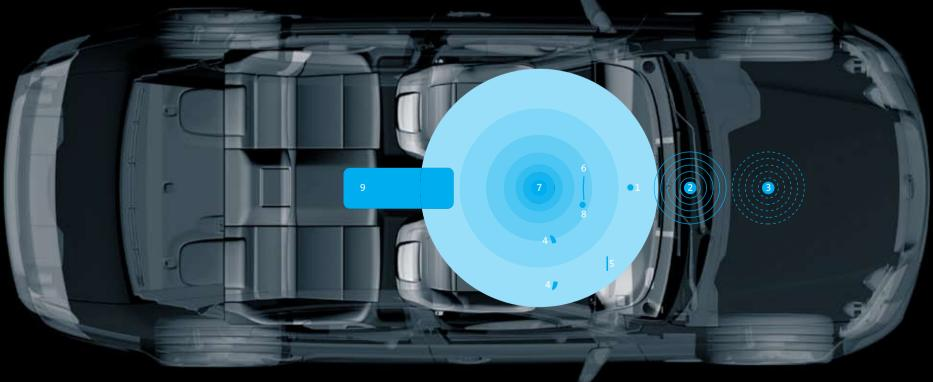
MP3 player connectivity

The audio system in all models includes an auxiliary input jack for external music sources, such as MP3 players.



DVD player

An integrated DVD player with fold down screen is available as an option on SV6, SS and SS V-Series. Designed for use by rear passengers, it is incorporated into the roof and comes complete with wireless headphones and a remote control.



- Location of features when fitted 1 Holden Assist telematics SOS button
- located on rear vision mirror. 2 Telematics GSM network transmitter. 3 Satellite navigation GPS transmitter.
- 4 Steering wheel mounted scroll wheel and buttons for controlling satellite navigation, trip computer, audio system. personalising settings and hands-free phone calls using Bluetooth®.

 5 Centre driver display for messages
- such as satellite navigation directions, trip computer data and more.
- 6 Centre console screen displays full audio system data and optional full-colour mapping when satellite navigation is fitted on SS V-Series. 7 Microphone for telematics
- communications and hands-free Bluetooth® mobile phone calls. 8 Audio system auxiliary input jack
- for connecting MP3 players. 9 Optional integrated DVD player and screen, where fitted.

Power

Alloytec V6

Power to spare, from one of the most sophisticated and advanced production engines ever manufactured in Australia. That's what you can look forward to when you turn the key and experience the exhilarating performance of an Alloytec V6 engine.

A proven world-class engine in every respect, it's available in three 3.6 litre variants:

- Alloytec V6 standard on Omega 180kW* of power at 6000rpm 330Nm* of torque at 2600rpm
- High Output Alloytec V6 standard on SV6
 195kW# of power at 6500rpm 340Nm# of torque at 2600rpm
- Alloytec V6 LPG optional on Omega 175kW[^] of power at 6000rpm 325Nm[^] of torque at 2600rpm
- # Maximum figures as per ECE regulations ^Figure quoted using LPG



Generation 4 Alloy V8

For supreme power there's only one choice: the 6.0 litre Generation 4 Alloy V8.

Standard with the Commodore SS and, range-topping SS V-Series, it generates a brutal 270kW* of power and 530Nm* of torque, giving it exceptional performance and towing capabilities. Its features include:

- Aluminium alloy construction, creating a lightweight engine for a smoother ride.
- Less weight in the front end, allowing more precise steering response, which translates into more agile handling.
- A one-piece induction system made from composite materials, for smooth airflow and superior breathing.

* Figures quoted using 98 RON (PULP)



Engine hardware may vary

Transmissions



5-speed automatic transmission with Active Select
Teamed with the High Output Alloytec V6 engine on the SV6, the optional 5-speed automatic transmission with Active Select delivers smooth, crisp – almost seamless – gearshifts.



4-speed automatic transmission
Featuring a new input speed sensor
to match engine revs to gear changes,
Commodore's 4-speed automatic
transmission ensures refined,
smooth and consistent gearshifts
for Omega drivers.



2 4 6

V6 engine V8 engine

Designed with a super smooth short throw for more spirited driving, the 6-speed manual transmission has the ideal first gear launch feel and lower cruising revs in sixth. Standard on the SV6, SS and SS V-Series, it's the obvious choice for those who prefer

6-speed manual transmission

a 'hands-on' approach.



6-speed automatic transmission with Active Select Paired perfectly to the Generation

A Alloy V8 engine on Commodore SS and SS V-Series, the optional 6-speed automatic transmission has a truly world class shift feel and delivers improved acceleration. Active Select gives you the added advantage of one touch switching between automatic or manual gear shifting.

Intuitive controls

Air conditioning and audio systems are operated from the centre console, which is shaped to bring the controls to you. Clear markings, rubberised grips and intuitive actions enable fast, simple and accurate adjustment. Audio settings are verified visually on the console display.

Multifunction steering wheel A scroll wheel and buttons let you adjust audio and trip computer functions. You can change radio stations, adjust the volume, select a different CD track, switch from CD to radio, mute the sound, or scroll to the trip information you want displayed – and not once take your

hands off the wheel.

On-board trip computer

Trip distance, average speed, average fuel usage, distance to go, time to go, range, odometer and speed – you have the choice to show it all, or personalise what's displayed to suit your preferences. You can also use the trip computer to generate audio and visual overspeed and underspeed warnings.



The stance is purposeful. The lines are sleek. The handling, razor sharp. The Omega is a car destined to go places, and quickly. It looks like a more expensive car. Drives like one. And has a level of standard safety features that's anything but standard.

Standard features include:

- 3.6 litre Alloytec V6 engine
- incorporating: Anti-lock Braking System (ABS)
 Electronic Brakeforce Distribution (EBD) Electronic Brake Assist (EBA)
 Traction Control System (TCS)

 – 6 airbags including:
- Dual-stage front airbags for driver and front passenger Side impact airbags for driver and front passenger Side curtain airbags
- Trip computer

Specific feature highlights:

- Air conditioning
- 6 speaker CD system with
- of driver's seat
- Front and rear power windows
- Cruise control
- Illuminated steering wheel controls
- 2 priority keys



Sports instrumentation with centre display

The SV6 centre driver display helps make it easier for you to stay focused on the road. Situated between the two major instrument dials, it provides a continuous stream of clear and concise data – such as audio information, trip details, warnings, rest reminder, indicators and phone status – which you can personalise to your preference.

Optional 5-speed automatic transmission with Active Select The Active Select function on this silky smooth transmission lets you switch from automatic mode to manual, and shift up or down through the gears. It's perfect for overtaking, engine braking on steep winding descents or just to get that 'hands-on' driving feel.

Audio and air conditioning controls Audio settings are displayed on a large screen, high on the centre stack. Tested in the world's most extreme climates, the air conditioning system is designed to help keep you cool in the heat of an Australian summer, and warm in the depths of our winters. The controls for both feature tactile soft rubber for easy gripping.





The SV6 offers more than just a step up in power - it rockets you into the realm of performance motoring. Grip the leather wrap wheel, throw the gearshift and feel that sports suspension grip the road. From the aggressive grille to the tip of its rear spoiler, this is the real deal.

Standard features include:

- High Output Alloytec V6 engine
- 6-speed manual transmission or optional 5-speed automatic with Active Select
- Electronic Stability Program (ESP®) incorporating: Anti-lock Braking System (ABS)
 Electronic Brakeforce Distribution (EBD) Electronic Brake Assist (EBA) Traction Control System (TCS)
- 6 airbags including: Dual-stage front airbags for driver and front passenger Side impact airbags for driver and front passenger Side curtain airbags
- 4-way electric adjustment of driver's seat
- Front and rear power windows
- Cruise control
- Trip computer

Specific feature highlights:

- Air conditioning
- 7-speaker CD system with auxiliary input jack
- Leather wrap steering wheel with illuminated controls
- Sports instrumentation
- 18" machined alloy wheels (4)
- Dual exhaust outlets
- Rear spoiler
- Sports body kit with fog lamps
- Sports suspension
- Bluetooth® for compatible mobile phones
- 2 Priority keys

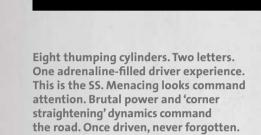


Optional 6-speed automatic transmission with Active Select
Why let the automatic transmission have all the fun? Set Active Select to manual and use the short throw gear shift to power up and down those six sweet gears yourself.

6 disc in-dash audio system with full MP3 compatibility

Now even the longest drive can have an uninterrupted soundtrack, because the 6 disc CD player in the SS plays both normal CD tracks and MP3 files.

<u>Driver focused instrumentation</u>
The SS instrumentation cluster is designed to convey driver information at a glance, helping to minimise the time your eyes are off the road.



Standard features include:


- 270kW* 6.0 litre Generation 4 Alloy V8 engine
- 6-speed manual transmission or optional
 6-speed automatic with Active Select
- Electronic Stability Program (ESP®)
 incorporating:
 Anti-lock Braking System (ABS)
 Electronic Brakeforce Distribution (EBD)
 Electronic Brake Assist (EBA)
 Traction Control System (TCS)
- 6 airbags including:

 Dual-stage front airbags for driver
 and front passenger

 Side impact airbags for driver
 and front passenger
 Side curtain airbags
- 4-way electric adjustment of driver's seat
- Front and rear power windows
- Cruise control
- Trip computer
- Air conditioning
- 2 Priority keys

Specific feature highlights:

- 6 disc, MP3 compatible CD system with auxiliary input jack
- Leather wrap steering wheel with illuminated controls
- Embroidered SS sports seats
- Sports instrumentation
- 18" machined alloy wheels (4)
- Rear spoiler
- Sports suspension
- Sports body kit with fog lamps
- Quad exhaust outlets
- Bluetooth® for compatible mobile phones
 *Figures quoted using 98 RON (PULP)




Integrated Bluetooth® connectivity
Because the SS V-Series includes
integrated Bluetooth® technology, you
can make and take calls with compatible
mobile phones, hands-free, using the
steering wheel mounted controls.

Alloy faced pedals
Visually striking, motorsport style
alloy faced pedals provide for
sure-footed accelerator, brake and
clutch control.

Multifunction colour LCD display
The centre console mounted full colour screen displays full audio system details and the dual zone electronic climate control settings for driver and front passenger. It also provides full colour mapping when the optional satellite navigation is installed and, when the vehicle is stationary, acts as a second DVD display if the optional DVD player

Projector headlamps
With a brighter, more powerful beam than traditional reflector globes,
SS V-Series projector lamps light up the road, contributing to safer night driving.



Genuine Holden Accessories

Alloy wheels

Big, bold and designed to enhance road handling, Commodore's stunning selection of alloy wheel options extends from the dynamic 5 spoke 18" x 8" set up to the awesome 10 spoke 20" x 8" rim.

Below, left to right: 18"x 8" 5 spoke alloy wheels 19"x 8" 10 spoke alloy wheels 20"x 8" 10 spoke alloy wheels

Sports decal kit For the perfect finishing touch, add another racing dimension to your Commodore with this sports decal kit. Available in black (shown below) or silver.

Leather wrap gear selector Use the leather trimmed transmission gear selector to shift through the range with maximum grip. Available for manual and automatic transmissions in Onyx and Redhot (shown below with auto).

Sports steering wheel Motorsport-inspired, the eye-catching leather sports profile steering wheel delivers more positive driver grip.
Available in Onyx and Redhot (shown).



How do you make a great vehicle even better? The same way you make your Commodore as individual as you – by adding your own finishing touches from the wide range of Genuine Holden Accessories and

head-turning enhancements available at your Holden Dealer.

Explore all the possibilities at holden.com.au/genuineaccessories

Remember, only Genuine Holden Accessories are designed, tested and manufactured in accordance with Holden's own demanding standards and Australian Design Rules.

























Omega in Redhot with optional 19"x 8" 5 port alloy wheels, full body kit and rear spoiler

features

engine				exterior/interior				
	Omega SV6	970	ss SS V-Series		Omega	SV6	SS	SS V-Series
engine and transmission				wheels				
180kW,# 3.6 litre Alloytec V6 engine	•			16" x 7" alloy wheels. 225/60 R16 98V tyres (4)	•			
with 4-speed automatic transmission				18" x 8" alloy wheels. 245/45 R18 96V tyres (4)		•	•	
195kW,# 3.6 litre High Output Alloytec V6 engine with 6-speed manual transmission	•			19" x 8" alloy wheels. 245/40 R19 94W tyres (4) 17" x 4" steel spare wheel. T155/80 R17 111M tyre	_	_	_	•
195kW,# 3.6 litre High Output Alloytec V6 engine with 5-speed automatic transmission with Active Select	o	0		Full-size spare wheel and tyre	0	0	0	0
175kW,^#3.6 litre LPG Alloytec V6 engine with 4-speed automatic transmission	0			exterior				
270kW,*# 6.0 litre Generation 4 Alloy V8 engine		•	•	Front fog lamps		•	•	•
with 6-speed manual transmission				Projector headlamps				•
270kW,*# 6.0 litre Generation 4 Alloy V8 engine		c	0	Rear spoiler		•	•	•
with 6-speed automatic transmission with Active Select				Metallic paint	0	0	0	0
Limited Slip Differential (available only with sports suspension)	0 0	•	•	Dual exhaust outlets		•		
				Quad exhaust outlets			•	•
control and handling				Sports body kit		•	•	•
Electronic Stability Program (ESP®) incorporating:	-		•					
Anti-lock Braking System (ABS)	-			driver				
Electronic Brakeforce Distribution (EBD)	_			Steering wheel height and reach adjust	•	•	•	•
Electronic Brake Assist (EBA)	-			Leather wrap steering wheel		•	•	
Traction Control System (TCS)				Leather wrap sports profile steering wheel				•
Linear Control Suspension	• •		•	Multifunction steering wheel, featuring illuminated controls for:	•	•	•	•
Sports suspension: Sport tuned spring and damper. Reduced ride height. (available only with Limited Slip Differential)	0 •		•	Sound system				
Country suspension (not available with sports suspension or LPG):	0			Trip computer				
Increases ride height. Sump guard				Bluetooth® for compatible mobile phones (where fitted)				
				Satellite navigation; Turn-by-turn (where fitted)				
				Multifunction driver display, featuring:	•	•	•	•
				Trip computer information				
				Sound system information				
				Priority key. Stores settings for:	•	•	•	•
				Sound system				
				Trip computer				
				Speed alert				
				Headlamp and interior lighting time delay options				
				Climate control (where fitted)				
				Trip computer, including:	•	•	•	•
				Average fuel consumption				
				Average speed				
				Digital speedometer				
				Distance/time to go				
				Fuel used/range				
				Odometer/tripmeter/trip time				
# Maximum figures as per ECE regulations				Visual and audible speed warning				
* Figure quoted using 98 RON (PULP)				Alloy faced pedals				•
^ Figure quoted using LPG				Leather wrap gear selector				•

exterior/interior (continued)					٩
	Omega	SV6	SS	SS V-Series	
driver (continued)					
Cruise control	•	•	•	•	
Rear Park Assist	0	0	0	0	á
Power exterior mirrors	•	•	•	•	F
Road speed dependent variable intermittent wipers	•	•	•	•	F
Automatic headlamp mode. Switches on at twilight or low light	•	•	•	•	
Colour coded instruments				•	5
Sound system able to accommodate mobile phone kit. Auto mute when phone is in use	•	•	•	•	F
Bluetooth® for compatible mobile phones	0	•	•	•	
Satellite navigation. Turn-by-turn	0	0	0	0	
Satellite navigation. Full colour mapping				0	
entertainment					
Single disc CD player	•	•			
6 disc in-dash CD player. MP3 compatible	0	0	•	•	Ш
6 speakers. Total 80 watts	•				
7 speakers. Total 80 watts		•	•		
11 speakers including sub-woofers. Total 230 watts				•	
Speed dependent volume control	•	•	•	•	
Rear seat overhead DVD player		0	0	0	
seating					
Cloth seat trim	•	•	•		
Leather appointed seats		0	0	•	
Sports front seats			•	•	
Adjustable driver's seat lumbar support	•	•	•	•	
Adjustable front passenger's seat lumbar support			•	•	
					П
cabin comfort					
Dual zone electronic climate control				•	
6.5" Multifunction colour LCD screen. Displays stereo and climate control information. DVD player and satellite navigation compatible (where fitted)				•	
Electric tilt and slide sunroof		0	0	0	
Sunglasses holder (except where sunroof fitted)	•	•	•	•	
Rear seat centre armrest			•	•	
storage and cargo					
Twin cup holders in centre console			•	•	
Centre console storage compartment with armrest lid	•	•	•	•	
Auxiliary power socket in console		•	•	•	
Fold-down rear seat centre 'ski' hatch for long loads	•	•	•	•	
. 2.2 2.3 Constant of the state					

safety/security				
	Omega	SV6	SS	SS V-Series
occupant safety				
Dual-stage front airbags for driver and front passenger, side impact airbags for driver and front passenger, and side curtain airbags	•	•	•	•
Front seatbelts with load limiters and pyrotechnic pretensioners	•	•	•	•
Rear seat child restraint anchor points (3)	•	•	•	•
security				
Remote control priority key:	•	•	•	•
Operates central locking				
Operates interior lighting. Time delay on entry.				
Automatic illumination when engine turned off				
Operates exterior lamps				
Enables/disables alarm system				
Unlocks boot				
Disables remote boot release button in glovebox (when locking)				
Horn sounds if either front door is ajar when remote locking	•	•	•	•
Sound system operates only in original vehicle	•	•	•	•
• standard • optional				


technical specifications

	175kW^, 3.6 litre LPG Alloytec V6 engine	180kW, 3.6 litre Alloytec V6 engine	195kW, 3.6 litre High Output Alloytec V6 engine	270kW*, 6.0 litre Generation 4 Alloy V8 engine
Engine	3.6L 60-degree Double Overhead individual cylinder adaptive cont	d Cam V6 with 4 valves per cylinder. T trol. On-board diagnostics.	Twin knock control sensors with	6.0L 90-degree OHV V8. Cross flow cylinder heads. Twin knock control sensors. On-board diagnostics.
	Continuously variable camshaft p Variable Intake Manifold (VIM)	Central plenum with individual symmetrical runners.		
Capacity (cc)	3564	3564	3564	5967
Compression ratio (:1)	10.2	10.2	10.2	10.4
Power (ECE, kW)#	175kW^ @ 6000rpm	180kW @ 6000rpm	195kW @ 6500rpm	270kW* @ 5700rpm
Torque (ECE, Nm)#	325Nm^ @ 2600rpm	330Nm @ 2600rpm	340Nm @ 2600rpm	530Nm* @ 4400rpm
Exhaust system – stainless steel	Single exhaust outlet	Single exhaust outlet	Dual exhaust outlets	Quad exhaust outlets
Gear ratios	4sp Auto	4sp Auto	6sp Man / 5sp Auto	6sp Man / 6sp Auto
1st	3.06	3.06	4.48 / 3.42	3.01 / 4.03
2nd	1.63	1.63	2.58 / 2.21	2.07 / 2.36
3rd	1	1	1.63 / 1.60	1.43 / 1.53
4th	0.70	0.70	1.19 / 1.00	1.00 / 1.15
5th	-	-	1.00 / 0.75	0.84 / 0.85
6th	-	-	0.75 / –	0.57 / 0.67
Final drive ratio	3.27	3.27	2.92 / 2.92	3.45 / 2.92

	Omega_SV6_SS_SS V-Series											
Recommended petrol octane rating	91 RON ULP. Note that	91 RON ULP. Note that using 95 RON (PULP) or higher may result in improved engine performance and economy										
Petrol tank capacity (L)	73	73										
Brakes	Four wheel disc. Ventila	Four wheel disc. Ventilated discs – front and rear. Twin piston alloy front caliper, single piston alloy rear caliper										
Electronic Stability Program (ESP®)	Incorporating: Anti-lock Braking System (ABS), Electronic Brakeforce Distribution (EBD), Electronic Brake Assist (EBA), Traction Control System (TCS)											
Suspension	Front: Direct acting stabiliser bar. Coil spring Rear: Multi-Link Independent Rear Suspension (IRS). Coil spring. Stabiliser bar											
Sports suspension	Firmer spring rate. Redu	Firmer spring rate. Reduced ride height										
Steering	Variable ratio rack and	Variable ratio rack and pinion										
Track (mm)												
Omega	Front: 1602 Rear: 1618											
SV6, SS, SS V-Series	SV6, SS, SS V-Series Front: 1592 Rear: 1608											
Turn circle (kerb to kerb, m)	11.4											
Wheelbase (mm)	2915											
Exterior design dimensions (mm)	Length	Width (excluding mirrors)	Height	Ground clearance								
	4894	1899	1476	110								
Interior design dimensions (mm)	Leg	Shoulder	Head	Hip								
Front	1071	1501	985	1439								
Rear	1001	1499	965	1472								
Boot volume (L)	496 (non LPG models)											
Towing (kg)	Maximum towing with automatic transmission: 2100. Maximum towing with manual transmission: 1600. Maximum towing speed with manual transmission: 100km/h. Holden approved 1200, 1600 and 2100 towing equipment is available. See your Holden Dealer for details.											
Weight	Visit holden.com.au for further information											
Service	The complimentary inspection is due at 3,000km or 3 months (whichever occurs first). The first service is due at 15,000km or 12 months (whichever occurs first) since the last service. Additional services may be required under certain driving conditions such as when towing (refer to owner's handbook)											

[^]Figure quoted using LPG
*Figures quoted using 98 RON (PULP)
#Maximum figures as per ECE regulations

colours and trims customer care



	ext	terior	colou	rs										interior trim	
model	Heron White	Redhot	Voodoo	Phantom	Provence	Sandstorm	Red Passion	Vespers Blue	Evoke	Nitrate	Karma	Atomic	Crunch		Onyx leather appointed seats are optional at an additional cost on SV6 and SS models. Variations between colours shown and actual paint colours /interior trim colours may occur due to the brochure printing process. Actual vehicle colours may appear
Omega	•	•		•	•	•	•	•	•	•	•			Metro cloth	different under certain light conditions. Metallic paints are available at
SV6	•									•	•	•	•	Onyx cloth	an additional cost. Trim patterns are not to scale. Indicative only.
		•		•										Redhot cloth	not to state materials
			•											Voodoo cloth	
	•	•	•	•						•	•	•	•	Onyx leather appointed seats	
SS	•									•	•	•	•	Onyx cloth	
		•		•										Redhot cloth	
			•											Voodoo cloth	
	•	•	•	•						•	•	•	•	Onyx leather appointed seats	instruments/dash
SS V-Series	•	•		•										Onyx leather appointed seats	Redhot/Onyx
			•							•				Onyx leather appointed seats	Voodoo/Onyx
											•	•	•	Onyx leather appointed seats	Silver Grey/Onyx
		•		•										Redhot leather appointed seats	Redhot/Redhot
			•	•						•				Voodoo leather appointed seats	Voodoo/Voodoo

easy purchase option

inance

SmartChoices, provided by GMAC Financial Services, is an array of automotive finance products designed to help the dream of driving a new Holden become a reality. Just select the product, term and payment structure that best suits your lifestyle, your Holden Dealer can provide more information.¹

Insurance

Holden Insurance offers a range of competitively priced insurance products, providing tailor-made protection, at the level of cover you need. For more information, call the Holden Insurance hotline on 1300 784 026.

Holden Leasing

Businesses of all sizes are now accessing vehicle leasing options with Holden Leasing. We operate nationally through the Holden Dealer Network and our dedicated service and support team. Our people are responsive professionals who understand your business and what it means to deliver total fleet management solutions. To find out how Holden Leasing can help you, call us on 1800 022 077.

GM Holden Card

The GM Holden Card can assist you to get into a new Holden sooner. 10% of your credit card purchases go towards a Rebate of up to \$3,000 on your new Holden² (depending on model). That's up to \$1 saving on your new Holden for every \$10 spent. There are a range of extra features including up to 45 days interest free³ on credit card purchases and a competitive interest rate. Apply⁴ online at www.holden.com.au/mastercard, or call the GM Holden Card 24hr helpline on 131 200.

ownership henefits

Holden Service

With one of the largest Service Networks in the country, Holden Dealers can supply an enviable level of customer care. Only Holden Dealership technicians have access to regular Holden factory training and equipment.

Holden New Vehicle Warranty

Every new Holden comes with a New Vehicle Warranty, covering your Holden for 3 years⁵ or 100,000 kilometres, whichever comes first. This factory backed warranty covers items including the engine, transmission, interior and exterior components. Refer to your Owner's handbook or see your Holden Dealer for full terms, conditions and exclusions.

Holden PLUS Extended Factory Warranty

Holden also offers Holden PLUS Extended Factory Warranty. Holden PLUS is a complete extension of your New Vehicle Warranty, giving you peace of mind because your car is factory backed for up to 3 additional years. The very same items covered under the New Vehicle Warranty will continue to be covered under Holden PLUS, without exclusion. The Holden PLUS Extended Factory Warranty can be purchased through your local Holden Dealer at the same time as your Holden vehicle purchase. See your Holden Dealer or call 1300 308 062 for full terms and conditions.

24 Hour Roadside Assistance

Provided for the first year of your new Holden's life⁵. Holden Roadside Assistance is one of Australia's most comprehensive assistance packages with over 3,000 Roadside Assistance patrols nationwide⁶. There to help with even the smallest service, the toll-free Roadside Assistance hotline is always open, 1800 817 100.

For more information contact Holden Customer Assistance on 1800 033 349 Monday to Friday 8am to 7pm or Saturday 9am to 1pm EST or visit www.holden.com.au

¹ Subject to approval. ² The maximum GM Holden Card 'Core Rebate' (plus additional 'Bonus Rebate' accumulated via the Partner Program) applicable for each vehicle, accrued over a maximum of five years may be applied per eligible vehicle purchased. For the maximum Rebate applicable for each vehicle refer to the 'Maximum Rebate Levels' table at www.westpac.com.au/holden. Vehicle sales for which a fleet allowance is paid are not eligible for GM Holden Card Rebate. Earning and redemption of Rebate towards a new Holden is subject to the GM Holden Card Rebate Program Rules. ³ The interest-free period applies where the card account is fully paid by the due date each month. ⁴ GM Holden Card is approved by Westpac. Applications are subject to Westpac's normal lending criteria. ⁵ From date of first registration. ⁶ In remote or sparsely populated areas you may experience delay in obtaining Roadside Assistance. Refer to the Customer Care brochure in your glovebox for full terms and conditions of this service.