

Leave it to Jeep Grand Cherokee to deliver this unique blend of hand stitched character in a modern package that's altogether uncompromising. This is where new meets old and the most beautiful of adventures begin.



Designing a masterpiece.

TIMELESS DESIGN.

Jeep brand vehicles are among the most easily recognised in the world. With the all-new Grand Cherokee, you also see something more, it has taken a breathtaking step forward. A higher, wider stance reflects tremendous strength. The traditional seven-slot grille and trapezoidal wheel arches tell the world you're driving a legend.



INNOVATIVE ENGINEERING

Redefine world-class capability and luxury. With this formidable task firmly in hand, Jeep brand engineers have infused Grand Cherokee with technical wonders, like the Quadra-Lift,™ Selec-Terrain,™ Adaptive Cruise Control and amenities, such as the available CommandView® dual pane sunroof.



QUALITY ASSURED

Jeep brand engineers and testers helped validate Grand Cherokee's solid durability and strength by devoting countless hours to wind, noise and aerodynamic evaluations. Their tireless work helps ensure Grand Cherokee's weather-tight, quiet ride.







Quadra-Lift[™] Air Suspension

The all-new available Quadra-Lift air suspensenion system is engineered to take you to incredible new heights. This closed-type air suspension system lifts you up to master the road ahead, allowing you to electronically adjust the suspension, thus augmenting its capabilities. Rather than drawing in outside air, Grand Cherokee sends stored, pressurised air to the springs as needed. In turn, the system re-pressurises the reservoir, rather than releasing the air out of the vehicle. This gives you the ability to quickly adjust your vehicle height, no matter the altitude. It also raises the vehicle from back to front, keeping headlights focused downward at the road in front of you, supporting a safe and smoother transition. Quadra-Lift adds up to 104 mm of lift supported by four-corner air springs that help provide a cushioned, luxurious ride. Better yet, you control this ingenious system with the push of a button or turn of a dial. Welcome to a world that is far above and beyond the everyday.





104 MM OF LII

OFF-ROAD 2 (+66 mm) 271 m

OFF-ROAD 1 (+33 mm) Added

NORMAL RIDE HEIGHT A very

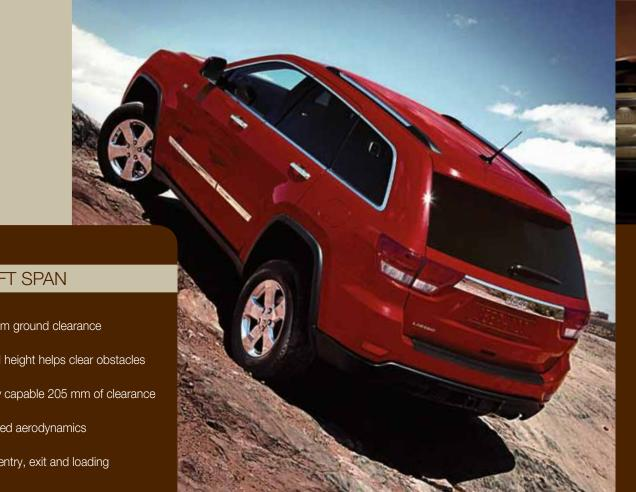
AERO MODE (-13 mm) Improv

PARK MODE (-38 mm) Easier



SPORT

Improves on-road capability with enhanced torque-split and aerodynamics.





SURE-FOOTED STYLE AND GRACE. The available new Quadra-Lift™ air suspension system allows you to lower Grand Cherokee 38 mm below normal ride height, for easier entry, exit and loading. When it comes to on-road manners and interior comfort, the extra centimetres added to the allnew Grand Cherokee's wheelbase help deliver a ride that is kilometres above and beyond ordinary. By increasing the wheelbase by 134 mm, rear-seat passengers enjoy an extra 80 mm of leg room.

 \bigwedge

ALL-NEW CAPABILITY CONTROL

Selec-Terrain[™] system

Optimal on and off-road traction is instantly at hand with the standard Selec-Terrain. Five selectable settings electronically coordinate up to 12 different vehicle-management systems, including Hill Start Assist (HSA), Hill Descent Control (HDC), throttle control, transmission shifting, transfer case, traction control and Electronic Stability Control (ESC)⁽¹⁾. Coupled with the all-new available four-corner Quadra-LiftTM, you'll have an adjustable suspension span that delivers legendary Jeep performance.

SNOW

Adjusts for ultimate performance over snow and ice-covered roads by maximising vehicle stability and minimising oversteer.

AUTO

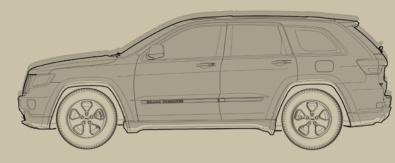
Intuitively adapts to any on or off-road situation. It perfectly orchestrates up to 12 vehicle systems so you can simply enjoy the drive.

SAND/MUD

Traction control operates with aggressive response to reduce wheel spin. The suspension raises for optimal performance.

ROCK


Raises⁽²⁾ vehicle to maximum height, the transfer case, differential and throttle coordinate to provide improved low-speed control.



QUADRA-LIFT™ AIR SUSPENSION SYSTEM:

Features five modes totalling 104 mm of lift: Park Mode, Aero Mode, Normal Ride Height, Off-Road I and Off-Road II.

(1) No system, no matter how sophisticated can repeal the law of physics or overcome careless driving actions. Performance is limited by available traction, which snow, ice and other conditions can affect. When the ESC warning light in the speedometer flashes, the driver needs to use less throttle and adapt speed and driving behavior to prevailing road conditions. Always drive carefully, consistent with conditions. Always wear your seatbelt. (2) When equipped with Quadra-Lift* air suspension.



Enhance Grand Cherokee's renowned 4WD capability. Selec-Terrain tailors traction performance to expertly tackle whatever the road sets before you, be it mud, sand, snow or rock. It automatically adjusts and coordinates 12 vehicle-management systems, all with a simple turn of a dial.



QUADRA-LIFT™ AIR SUSPENSION SYSTEM. Gain ultimate control of your suspension system along with a serious lift in off-road performance and capability. This revolutionary class-exclusive system allows you to easily raise your vehicle from 167 mm of ground clearance in Park mode, up to 271 mm of ground clearance in Off-Road 2 position.





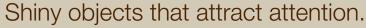
The practicalities of refined value.

GRAND CHEROKEE LAREDO. Laredo is outfitted with all the finery and capability that makes this Jeep brand icon a classic. It comes equipped with the Quadra-Trac II® full-time 4WD system, 3.6-litre PentastarTM V6 engine, Selec-TerrainTM system with five traction control settings and Electronic Stability Control (ESC)⁽¹⁾ as standard. Also available on Laredo is the all new-Quadra-LiftTM air suspension system, which adds up to 104 mm of lift supported by four air springs that help provide a more cushioned and luxurious ride.

Laredo is packed with all the features to make every day more comfortable and convenient. Some of the niceties include dual-zone climate control air-conditioning, Bi-Xenon HID headlamps with headlamp-washers, Keyless Enter-N-Go, cloth seats with power driver and front-passenger seats, cruise control and leather-wrapped steering wheel with manual tilt and telescoping steering column. Laredo features the UconnectTM Media Centre 431 which provides entertainment, information, and communication at the touch of a button. A 30GB hard drive lets you store photos, playlists and songs as well as rip, stash, organise and shuffle thousands of digital music files from CDs or via the integrated USB port. A 16.5 cm touch screen LCD monitor allows seamless movement through the numerous Uconnect functions.

(1) No system, no matter how sophisticated can repeal the law of physics or overcome careless driving actions. Performance is limited by available traction, which snow, ice and other conditions can affect. When the ESC warning light in the speedometer flashes, the driver needs to use less throttle and adapt speed and driving behavior to prevailing road conditions. Always drive carefully, consistent with conditions. Always wear your seatbelt.





GRAND CHEROKEE LIMITED. There's something about shiny objects that attract attention. When it comes to Jeep Grand Cherokee Limited, plenty of attention will be bestowed. The exterior gleams with a spectacular finish, including 20-inch Satin Carbon painted wheels, chrome exterior accents and chrome roof rack side rails.

The elegant interior includes Sicilian Elm wood grain on the dashboard and doors which swirls together with subtle tones, resulting in a powerful statement of beauty. The beauty is more than skin deep, as Limited offers SmartBeam™ auto-dipping headlamps, ParkView® reversing camera®, ParkSense® front and rear parking sensors® and Uconnect Phone® hands-free with Voice Command. The standard Capri leather-trimmed seating with heated front and second-row seating completes your tailored luxury environment for enjoying adventures that only a Jeep can deliver.

Also available on Limited is the CommandViewTM dual pane panoramic sunroof. The convenient one-touch express operation offers an instant breath of fresh air, along with a warm dose of sunshine.





GRAND CHEROKEE OVERLAND. Premium, world-class Jeep® brand capability seamlessly infused with top-of-the-line luxuries and refinements. Standard features on Overland include a 5.7-litre V8 engine with Multi-Displacement System (MDS) and Variable Valve Timing (VVT), all-new Quadra-Lift™ air suspension system, Nappa leather-trimmed seats with edge welting, ventilated front seats, real Black Olive Ash Burl wood/leather steering wheel with heating, leather-wrapped and stitched instrument panel, door trim and armrests, Media Centre 731N CD/DVD/HDD/NAV radio with a 16.5 cm touch screen, Alpine® premium audio system, infrared dual-zone climate control, ParkSense® front and rear parking sensors™ and ParkView® reversing camera™, exclusive Overland badge on liftgate, Adaptive Cruise Control (ACC) (late availability), Blind Spot Monitoring and Rear Cross-Path Detection (late availability) and Forward Collision Warning (FCW) (late availability).

Also available on Overland is the Rear DVD Entertainment Centre package which includes rear overhead console and rear seat video system.

Safety and Security Features

ELECTRONIC STABILITY CONTROL (ESC)⁽¹⁾. ESC immediately goes into action when needed. ESC is a vehicle-wide safety network of computers and sensors that provide instant aid if it detects that you're veering off your intended path.

PARKSENSE® FRONT AND REAR PARK ASSIST AND PARKVIEW® REVERSING CAMERA®. Back out with grace. These systems help bring previously hidden rear objects to your attention, either on-screen or with an audible warning.

ACTIVE HEAD RESTRAINTS⁽⁴⁾. A standard, simple and effective safety feature that can help stave off neck injuries. Restraints automatically react and adjust to help provide protection during rear-impact collisions.

ANTI-LOCK BRAKE SYSTEM (ABS)^[2]. The benefits of ABS on slippery, wet roads are widely known. This advanced system knows when you're driving over rough terrain and adjusts accordingly to help keep you in optimum control.

A SAFE, SECURE AIR BAG SYSTEM[®]. Standard full-length side-curtain, seat-mounted side thorax, advanced multistage front and driver inflatable knee-bolster air bags all work in tandem to help provide protection.

BLIND SPOT MONITORING AND REAR CROSS-PATH DETECTION SYSTEM (late availability). These new sentry systems constantly monitor the personal space between you and other drivers. When a side or rear blind spot is encroached, you're notified via illuminated icons on sideview mirrors or an audible chime.



ELECTRONIC ROLL MITIGATION (ERM). If things get rough, Grand Cherokee's ERM takes immediate action to help you maintain stability and remain under control.

BI-XENON H.I.D. SMARTBEAM™ HEADLAMPS. Brighter, better, safer. Bi-Xenon High-Intensity Discharge (HID) headlamps shine up to three times brighter than regular headlamps. Smartbeam™ technology alternates between low and high beam automatically, to account for light conditions and oncoming traffic.

TRAILER SWAY CONTROL (TSC). Crosswinds and traffic hold no sway over you and your payload. As part of ESC, TSC helps keep you and the toys you are towing, safely on course and under control.

HILL DESCENT CONTROL (HDC) AND HILL START ASSIST (HSA). These systems are always at your beck and call when you need to get safely around the corner or up and down the mountain.

FORWARD COLLISION WARNING (FCW) (late availability). Even the most attentive drivers will appreciate the help of this new warning system. Approach another vehicle too rapidly and Grand Cherokee will let you know so you can take appropriate action.

ADAPTIVE CRUISE CONTROL (ACC) (late availability). The all-new ACC automatically adjusts cruising speed to maintain a preset distance between your Grand Cherokee and the crowd ahead.

(1) No system, no matter how sophisticated, can repeal the law of physics or overcome careless driving actions. Performance is limited by available ttaction, which snow, ice and other conditions and other conditions can affect. When the ESC warning lamp in the speedometer flashes, the driver needs to use less throttle and adapt driving behavior to prevailing road conditions. Always wear your seat belt. (2) Always sit properly in the seat with the seat with the seat belt fastened. Always observe the passenger air bag indicator light to determine if the Occupant Classification System (OCS) is appropriate. Children under 12 years and under should always be in the backseat correctly using an infant or child restraint system or the seat belt positioned correctly for the child's age and weight. (3) Always check entire surroundings before reversing (4) Always sit properly with the head restraint.



Here's to the well-connected.

Here's to those who travel with a soundtrack and never need maps to know where they're headed.



Connection comes standard on Grand Cherokee. Uconnect™ keeps you in touch with the people, music and devices that matter most. It acts as the hub for your most important media i.e. mobile phone, and personal devices such as an iPod®.



PHONE. Uconnect Phone⁽¹⁾ is an in-vehicle, voice-activated communication system that allows you to pair up to 7 Bluetooth[®] compatible phones and then talk virtually hands-free. This system is also clever enough to synchronise with your phone's address book with up to 1,000 entries.



VOICE COMMAND. It simplifies driving by letting you keep your eyes on the road and your hands on the wheel. Vocally select radio stations, make and receive calls, select navigation destinations and record voice memos. This smart system technology can also be trained to better recognise your voice and can understand commands in English, Dutch, French, German, Italian and Spanish.



ENTERTAINMENT. Manage all of your media with six ways to access audio, including an integrated 30 GB hard drive built into the radio, iPod Control, Voice Command and Bluetooth® streaming audio, which allows you to play digital audio files stored in your mobile device through the vehicle's speakers.



NAVIGATION⁽²⁾. Enjoy safe travels with the available GPS Navigation, providing voice guidance and visual display. It can also locate nearby petrol stations, restaurants, shopping, hospitals or points of local interest.

(1) Must use Bluetooth* compatible phone. See your dealer for a current list of compatible phones and any limitations your phone may have. (2) Optional on Limited, Standard on Overland. Never program while driving. GPS mapping may not be detailed in all areas or reflect current road regulations. See dealer for details.

3.6-LITRE PENTASTAR™ V6 ENGINE.

The all-new Pentastar engine makes the most of its dual overhead cams (DOHC) and Variable Valve Timing (VVT) to deliver optimum performance and efficiency over the full speed and load ranges. Translation: it provides a very flexible 210 kW of power and 347 N.m of torque with very appealing fuel economy and tow capabilites.



V

Jeep Grand Cherokee. Redefines the ascent. It's about being polite and powerful within the confines of every incredible instant. Grand Cherokee's power plants, each infused with Variable Valve Timing (VVT), may speak quietly but they always command a great deal of respect.



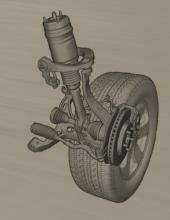
5.7-LITRE HEMI® V8 ENGINE WITH MDS.

This available 259 kW powerhouse is strong enough to tow up to 3,500 kg, with a Multi-Displacement System (MDS) that turns your V8 into a four-cylinder model of efficiency during cruising speeds. Variable Valve Timing (VVT) contributes to better fuel economy. When you want full action, step on the pedal and all eight cylinders roar to life, delivering the full 520 N.m of torque and power upon request.



CUSHIONED CRUISING.

The impeccable road manners of an all-new independent front and rear suspension system deliver an exceptional driving experience that's quiet and smooth. Where fitted, the Trailer Tow Prep Group includes load-leveling shock absorbers that automatically raise the vehicle's height when payload is increased. You can continue to cruise with control, even when weighted with heavy cargo.



Trim, Wheel & Paint Guide

Laredo



Limited



Overland



Note: Due to the printing process, the colours shown may vary slightly from actual hues.



18-inch Polished Cast Aluminium
> Standard on Laredo



20-inch Satin Carbon Painted Cast Aluminium

> Standard on Limited

> Standard on Overland



Specifications

Engine	3.6L Pentastar V6	5.7L HEMI [®] V8
Displacement (CC)	3,604	5,654
Power (kW @ rpm)	210 @ 6,350	259 @ 5,200
orque (N.m @ rpm)	347 @ 4,300	520 @ 4,300
Bore x Stroke (mm)	96.0 x 83.0	90.9 x 99.5
Compression Ratio	10.2 : 1	10.5 : 1
lternator	180 amp	180 amp
Battery, with battery saver feature Bervice Interval, Primary (km)	700 amp maintanence free 12.000	700 amp maintanence free 12.000
uel System	Sequential multipoint	Sequential multipoint
uei System	electronic fuel injection	electronic fuel injection
uel Economy - Combined,	electionic idei injection	electronic ruer injection
rban, Extra-urban (L/100km)	11.4, 16.1, 8.8	14.1, 21.1, 10.0
ransmission		
	ange Select, adaptive electronic control,	
Barke-Park Interlock and electronica	lly modulated converter clutch	Sto
OUR-WHEEL-DRIVE SYSTEM (transfe	er case)	
uadra-Trac®II NV245		
	e (2.72:1) and neutral, 48/52 front/rear torqu	ue solit
, ,	, , ,	ear differentialsStd. on Laredo & Limite
uadra-Drive® II NV245	aping in odnite differential, open front and r	car amerordasota. on Laredo & Limite
	nge (2.72:1) and neutral, 48/52 front/rear	torquo colit
	coupling in centre differential; open front	
		umerential
and an Electronic Limited Clin Differe		Opt Limited 5.71 Ctd Overland
and an Electronic Limited-Slip Differe	entials (ELSD) on the rear	Opt. Limited 5.7L, Std. Overland
· ·	ntials (ELSD) on the rear	Opt. Limited 5.7L, Std. Overland
CAPACITIES/WEIGHTS		, , , , , , , , , , , , , , , , , , ,
CAPACITIES/WEIGHTS Tuel Tank (L) Cooling System (L)	· ,	93.8
CAPACITIES/WEIGHTS Tuel Tank (L) Cooling System (L)	· ,	93.8
CAPACITIES/WEIGHTS Tuel Tank (L) Cooling System (L)		93.5
CAPACITIES/WEIGHTS Fuel Tank (L) Cooling System (L) 3.6L Pentastar V6 5.7L HEMI V8	· ,	93.5
CAPACITIES/WEIGHTS Tuel Tank (L) Cooling System (L) 3.6L Pentastar V6 5.7L HEMI V8 Base Kerb Weight (kg)		93.6 15. 2.191 - 2.27
CAPACITIES/WEIGHTS Final Tank (L) Cooling System (L) 3.6L Pentastar V6 5.7L HEMI V8 Base Kerb Weight (kg)		93.6 15. 2.191 - 2.27
APACITIES/WEIGHTS uel Tank (L) Sooling System (L) 3.6L Pentastar V6 5.7L HEMI V8 ase Kerb Weight (kg) 3.6L Pentastar V6 5.7L HEMI V8		93.9 15
CAPACITIES/WEIGHTS Tuel Tank (L) Cooling System (L) 3.6L Pentastar V6 5.7L HEMI V8 Base Kerb Weight (kg) 3.6L Pentastar V6 5.7L HEMI V8		93.6 15. 2,191 - 2,279 2,307 - 2,42
CAPACITIES/WEIGHTS Five I Tank (L) Cooling System (L) 3.6L Pentastar V6 5.7L HEMI V8 3.6L Pentastar V6 5.7L HEMI V8 Maximum Gross Vehicle Weight Rating		93.4 15. 2,191 - 2,27 2,307 - 2,42 2,94
CAPACITIES/WEIGHTS Fuel Tank (L) Cooling System (L) 3.6L Pentastar V6 5.7L HEMI V8 Base Kerb Weight (kg) 3.6L Pentastar V6 5.7L HEMI V8 Maximum Gross Vehicle Weight Rating TOWING DATA Trailer Tow Capacity (kg)]	93.5 15. 2,191 - 2,279 2,307 - 2,42 2,94
CAPACITIES/WEIGHTS Fuel Tank (L) Cooling System (L) 3.6L Pentastar V6 5.7L HEMI V8 Base Kerb Weight (kg) 3.6L Pentastar V6 5.7L HEMI V8 Maximum Gross Vehicle Weight Rating TOWING DATA Trailer Tow Capacity (kg) 3.6L Pentastar V6	J	
CAPACITIES/WEIGHTS Fine Tank (L) Cooling System (L) 3.6L Pentastar V6 5.7L HEMI V8 Base Kerb Weight (kg) 3.6L Pentastar V6 5.7L HEMI V8 Maximum Gross Vehicle Weight Rating FOWING DATA Frailer Tow Capacity (kg) 3.6L Pentastar V6 5.7L HEMI V8	J	
CAPACITIES/WEIGHTS Fuel Tank (L) Cooling System (L) 3.6L Pentastar V6 5.7L HEMI V8 Base Kerb Weight (kg) 3.6L Pentastar V6 5.7L HEMI V8 Maximum Gross Vehicle Weight Rating COWING DATA Trailer Tow Capacity (kg) 3.6L Pentastar V6 5.7L HEMI V8 5.7L HEMI V8]	
CAPACITIES/WEIGHTS Guel Tank (L) Cooling System (L) 3.6L Pentastar V6 5.7L HEMI V8 Base Kerb Weight (kg) 3.6L Pentastar V6 5.7L HEMI V8 Maximum Gross Vehicle Weight Rating COWING DATA Trailer Tow Capacity (kg) 3.6L Pentastar V6 5.7L HEMI V8 Congue Load Limit (kg) 3.6L Pentastar V6	J	
CAPACITIES/WEIGHTS Guel Tank (L) Cooling System (L) 3.6L Pentastar V6 5.7L HEMI V8 Base Kerb Weight (kg) 3.6L Pentastar V6 5.7L HEMI V8 Maximum Gross Vehicle Weight Rating COWING DATA Trailer Tow Capacity (kg) 3.6L Pentastar V6 5.7L HEMI V8 5.7L HEMI V8 Congue Load Limit (kg)]	
CAPACITIES/WEIGHTS Fine Tank (L) Cooling System (L) 3.6L Pentastar V6 5.7L HEMI V8 Cooling System (kg) 3.6L Pentastar V6 5.7L HEMI V8 Cooling System (kg) 3.6L Pentastar V6 5.7L HEMI V8 Cooling DATA Cooling DATA Cooling DATA Cooling Cooling (kg) 3.6L Pentastar V6 5.7L HEMI V8 Congue Load Limit (kg) 3.6L Pentastar V6 5.7L HEMI V8	3	
CAPACITIES/WEIGHTS Fuel Tank (L) Cooling System (L) 3.6L Pentastar V6 5.7L HEMI V8 Base Kerb Weight (kg) 3.6L Pentastar V6 5.7L HEMI V8 Maximum Gross Vehicle Weight Rating Fowling DATA Frailer Tow Capacity (kg) 3.6L Pentastar V6 5.7L HEMI V8 Fongue Load Limit (kg) 3.6L Pentastar V6 5.7L HEMI V8 SODDY/SUSPENSION/CHASSIS	3	
CAPACITIES/WEIGHTS Fuel Tank (L) Cooling System (L) 3.6L Pentastar V6 5.7L HEMI V8 Base Kerb Weight (kg) 3.6L Pentastar V6 5.7L HEMI V8 Maximum Gross Vehicle Weight Rating TOWING DATA Trailer Tow Capacity (kg) 3.6L Pentastar V6 5.7L HEMI V8 Fongue Load Limit (kg) 3.6L Pentastar V6 5.7L HEMI V8 SODY/SUSPENSION/CHASSIS BODY/SUSPENSION/CHASSIS	3	
CAPACITIES/WEIGHTS Fuel Tank (L.) Cooling System (L.) 3.6L Pentastar V6 5.7L HEMI V8 Base Kerb Weight (kg) 3.6L Pentastar V6 5.7L HEMI V8 Maximum Gross Vehicle Weight Rating Fowling DATA Frailer Tow Capacity (kg) 3.6L Pentastar V6 5.7L HEMI V8 Fongue Load Limit (kg) 3.6L Pentastar V6 5.7L HEMI V8 SODY/SUSPENSION/CHASSIS BODY/SUSPENSION/CHASSIS BODY Design Uniframe construction - all-steel bod	y sheet metal and frame structual memb	93.8 2,191 - 2,27 2,307 - 2,42 2,94 2,26 3,50 22 35i ers welded and bonded into
CAPACITIES/WEIGHTS Fuel Tank (L.) 3.6L Pentastar V6 5.7L HEMI V8 Base Kerb Weight (kg) 3.6L Pentastar V6 5.7L HEMI V8 Maximum Gross Vehicle Weight Rating FOWING DATA Frailer Tow Capacity (kg) 3.6L Pentastar V6 5.7L HEMI V8 Fongue Load Limit (kg) 3.6L Pentastar V6 5.7L HEMI V8 SODY/SUSPENSION/CHASSIS BODY/SUSPENSION/CHASSIS BODY Design Uniframe construction - all-steel bod a single unit		93.8 2,191 - 2,27 2,307 - 2,42 2,94 2,26 3,50 22 35i ers welded and bonded into
CAPACITIES/WEIGHTS Fuel Tank (L) Cooling System (L) 3.6L Pentastar V6 5.7L HEMI V8 Base Kerb Weight (kg) 3.6L Pentastar V6 5.7L HEMI V8 Maximum Gross Vehicle Weight Rating Towling DATA Trailer Tow Capacity (kg) 3.6L Pentastar V6 5.7L HEMI V8 Tongue Load Limit (kg) 3.6L Pentastar V6 5.7L HEMI V8 Sody Design Uniframe construction - all-steel bod a single unit Suspension	y sheet metal and frame structual memb	
CAPACITIES/WEIGHTS Fuel Tank (L) Cooling System (L) 3.6L Pentastar V6 5.7L HEMI V8 Base Kerb Weight (kg) 3.6L Pentastar V6 5.7L HEMI V8 Maximum Gross Vehicle Weight Rating Town Capacity (kg) 3.6L Pentastar V6 5.7L HEMI V8 Tongue Load Limit (kg) 3.6L Pentastar V6 5.7L HEMI V8 Sody Design Uniframe construction - all-steel bod a single unit Suspension Short/long arm independent (SLA), of	y sheet metal and frame structual memb	
CAPACITIES/WEIGHTS Fuel Tank (L) Cooling System (L) 3.6L Pentastar V6 5.7L HEMI V8 Base Kerb Weight (kg) 3.6L Pentastar V6 5.7L HEMI V8 Maximum Gross Vehicle Weight Rating Fowling DATA Frailer Tow Capacity (kg) 3.6L Pentastar V6 5.7L HEMI V8 Fongue Load Limit (kg) 3.6L Pentastar V6 5.7L HEMI V8 SODDY/SUSPENSION/CHASSIS BODY/SUSPENSION/CHASSIS BODY/SUSPENSION/CHASSIS Suspension Short/long arm independent (SLA), of shock absorbers, upper and lower of start of the start o	y sheet metal and frame structual memb	93.4 2,191 - 2,27 2,307 - 2,42 2,94 2,26 3,50 22 35 ers welded and bonded into Sto a-Lift TM), twin-tube spring-over

BODY/SUSPENSION/CHASSIS (CONTINUED)

Steering	
Rack-and-pinion, power assisted; overall ratio	18.69 : 1
Turns (lock-to-lock)	3.6
Turning Diameter (m) (kerb-to-kerb)	11.6
BRAKE SYSTEMS	
Front	
Power-assisted vented disc brakes; 350 mm rotor diameter	Sto
Rear	
Power-assisted vented disc brakes; 330 mm rotor diameter	Std
Electronic Stability Control (ESC) ⁽²⁾	

Four-channel four-wheel anti-lock with active wheel-speed, vehicle-speed, steering-wheel-angle, yaw-rate and lateral acceleration sensors, vehicle stability management, All-speed Traction Control (ASTC), Brake Assist, Electronic Roll Mitigation (ERM), Electronic Brake Distribution (EBD), Rain Brake Support, Ready Alert Braking and Trailer Sway Control (TSC)_

INTERIOR DIMENSIONS (mm unless otherwise specified)

Head Room, front/rear	960/990
Leg Room, front/rear	1,025/981
Shoulder Room, front/rear	1,491/1,474
Hip Room, front/rear	1,449/1,428
Cargo Volume (L) seats up/seats folded	782/1,554
Seating Capacity	5 Adults

EXTERIOR DIMENSIONS (mm unless otherwise specified)

Breakover Angle, steel/air suspension: Normal Ride Height - Off-road II

Length Wheelbase.

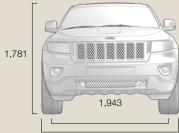
Overall	4,822
Overhang, front/rear	887/1,020
Width	
Overall (excluding mirrors)	1,943
Overall (with mirrors)	2,154
Track, front/rear	1,628/1,634

Hoight Overall

п	leight Overall	
	At antenna base, steel suspension	1,781
	At antenna base, air suspension (Quadra-Lift™), Normal Ride Height	1.764
_		, ,

Ground Clearance (at kerb weight)

218
205
270
26°/25°-34°
24°/23°-27°





2,915

_19°/18°-23°

Features and Options

	d O = Optional P = Available within package noted	ope	ited	rland
CAPABIL	тү	Lare	Limite	Ove
Powertrain	3.6L Pentastar V6 with VVT	•	•	
	5.7L V8 with MDS and VVT		0	•
Four-Wheel	-Drive System Quadra-Trac® Il active full-time 4WD —	•	•	•
	Quadra-Drive® Il active full-time 4WD (packaged with Off-Road Group)		Р	•
Hill Descen	t Control (HDC)	•	•	•
	sist (HSA)	•	•	•
Quadra-Lift	M Air Suspension Features five modes: Park Mode, Aero Mode, Normal Ride Height, Off-Road I and Off-Road II	0	0	
Selec-Terra	in™ System Five traction control settings: Automatic, Sport, Snow, Sand/Mud, Rock ————	•	•	•
EXTERIO	R			
Class	Solar Control tinted glass —	•	•	•
Glass	Deep-tinted rear and quarter windows			
Liabtina				
Lighting	Automatic headlamps (ON/OFF) includes headlamps-on-with-wipers————————————————————————————————————			
	Discharge (HID) neadlamps with auto-leveling —			
	Front and rear fog lamps (water-resistant on front)			
	SmartBeam™ auto-dipping, high and low beam headlamp control system —			Ĭ
	Daytime running lamps —	•	•	•
Mirrors	Power-folding heated exterior mirrors —	•		
	Power-folding exterior mirrors with memory, heated, auto-dimming functions and side indicators—		•	•
Roof Rails	Bright roof rails ————————————————————————————————————	•	•	•
Sunroof	CommandView®panoramic dual pane includes full power sunroof with power sunshade in			
	front with fixed glass in the rear (not available with Rear DVD Ent. Centre)————————————————————————————————————		0	•
	Power with express open/close and comfort-stop features (packaged with Rear DVD Ent. Centre)—			Р
Tyres	265/60R18 Kumho all-terrain —	•		
	265/50R20 Kumho all-season —		•	•
Wiper Syste	Front; rain-sensing automatic wiper system, variable intermittent, speed-sensitive	•	•	•
	Rear; window wiper/ washer with fixed intermittent —	•	•	•
INTERIO	R			
Air Conditio	ping Dual-zone Automatic Temperature Control (ATC) with air filtration system	•	•	•
	ning Dual-zone Automatic Temperature Control (ATC) with air filtration system —	•	•	•
	Carpeted, includes luggage compartment scuff plate, removable waterproof load floor panel	•	•	•
	Carpeted, includes luggage compartment scuff plate, removable waterproof load floor panel with storage tray and 4 cargo tie-down loops in floor, cargo compartment cover, cargo trim	•	•	•
Cargo Area	Carpeted, includes luggage compartment scuff plate, removable waterproof load floor panel with storage tray and 4 cargo tie-down loops in floor, cargo compartment cover, cargo trim panel with passenger side storage net, 2 utility hooks, storage bin for jack & tools	•	•	•
	Carpeted, includes luggage compartment scuff plate, removable waterproof load floor panel with storage tray and 4 cargo tie-down loops in floor, cargo compartment cover, cargo trim	•	•	•
Cargo Area	Carpeted, includes luggage compartment scuff plate, removable waterproof load floor panel with storage tray and 4 cargo tie-down loops in floor, cargo compartment cover, cargo trim panel with passenger side storage net, 2 utility hooks, storage bin for jack & tools———————————————————————————————————		•	•
Cargo Area	Carpeted, includes luggage compartment scuff plate, removable waterproof load floor panel with storage tray and 4 cargo tie-down loops in floor, cargo compartment cover, cargo trim panel with passenger side storage net, 2 utility hooks, storage bin for jack & tools	•	•	•
Cargo Area	Carpeted, includes luggage compartment scuff plate, removable waterproof load floor panel with storage tray and 4 cargo tie-down loops in floor, cargo compartment cover, cargo trim panel with passenger side storage net, 2 utility hooks, storage bin for jack & tools	•	•	•
Cargo Area	Carpeted, includes luggage compartment scuff plate, removable waterproof load floor panel with storage tray and 4 cargo tie-down loops in floor, cargo compartment cover, cargo trim panel with passenger side storage net, 2 utility hooks, storage bin for jack & tools Overhead front with two aimable LED map lamps, two dome lamps, sunglasses storage bin and power sunroof/sunshade controls (when equipped) Full-length front floor console with two illuminated, removable/washable cup holder mats, non-locking armrest storage with interior 12V power outlet and LED edge-lit USB connection,	•	•	•
Cargo Area Consoles	Carpeted, includes luggage compartment scuff plate, removable waterproof load floor panel with storage tray and 4 cargo tie-down loops in floor, cargo compartment cover, cargo trim panel with passenger side storage net, 2 utility hooks, storage bin for jack & tools Overhead front with two aimable LED map lamps, two dome lamps, sunglasses storage bin and power sunvoof/sunshade controls (when equipped) Full-length front floor console with two illuminated, removable/washable cup holder mats, non locking armrest storage with interior 12V power outlet and LED edge-lit USB connection, console lid tissue holder and storage tray with anodised shifter bezel. Rear of console	•	•	•
Cargo Area Consoles Cruise Con	Carpeted, includes luggage compartment scuff plate, removable waterproof load floor panel with storage tray and 4 cargo tie-down loops in floor, cargo compartment cover, cargo trim panel with passenger side storage net, 2 utility hooks, storage bin for jack & tools	•	•	•
Cargo Area Consoles Cruise Con	Carpeted, includes luggage compartment scuff plate, removable waterproof load floor panel with storage tray and 4 cargo tie-down loops in floor, cargo compartment cover, cargo trim panel with passenger side storage net, 2 utility hooks, storage bin for jack & tools	•	•	•
Cargo Area Consoles Cruise Con Jeep Memo	Carpeted, includes luggage compartment scuff plate, removable waterproof load floor panel with storage tray and 4 cargo tie-down loops in floor, cargo compartment cover, cargo trim panel with passenger side storage net, 2 utility hooks, storage bin for jack & tools	•	•	•
Cargo Area Consoles Cruise Con	Carpeted, includes luggage compartment scuff plate, removable waterproof load floor panel with storage tray and 4 cargo tie-down loops in floor, cargo compartment cover, cargo trim panel with passenger side storage net, 2 utility hooks, storage bin for jack & tools	•	•	•
Cargo Area Consoles Cruise Con Jeep Memo	Carpeted, includes luggage compartment scuff plate, removable waterproof load floor panel with storage tray and 4 cargo tie-down loops in floor, cargo compartment cover, cargo trim panel with passenger side storage net, 2 utility hooks, storage bin for jack & tools	•	• •	•
Cargo Area Consoles Cruise Con Jeep Memo	Carpeted, includes luggage compartment scuff plate, removable waterproof load floor panel with storage tray and 4 cargo tie-down loops in floor, cargo compartment cover, cargo trim panel with passenger side storage net, 2 utility hooks, storage bin for jack & tools	•	• • • •	•
Cargo Area Consoles Cruise Con Jeep Memo	Carpeted, includes luggage compartment scuff plate, removable waterproof load floor panel with storage tray and 4 cargo tie-down loops in floor, cargo compartment cover, cargo trim panel with passenger side storage net, 2 utility hooks, storage bin for jack & tools	•	· · · · ·	•
Cargo Area Consoles Cruise Con Jeep Memo	Carpeted, includes luggage compartment scuff plate, removable waterproof load floor panel with storage tray and 4 cargo tie-down loops in floor, cargo compartment cover, cargo trim panel with passenger side storage net, 2 utility hooks, storage bin for jack & tools	•	• • • • • • • • • • • • • • • • • • •	•
Cargo Area Consoles Cruise Con Jeep Memo Liftgate Lighting Mirrors	Carpeted, includes luggage compartment scuff plate, removable waterproof load floor panel with storage tray and 4 cargo tie-down loops in floor, cargo compartment cover, cargo trim panel with passenger side storage net, 2 utility hooks, storage bin for jack & tools Overhead front with two aimable LED map lamps, two dome lamps, sunglasses storage bin and power sunroof/sunshade controls (when equipped) Full-length front floor console with two illuminated, removable/washable cup holder mats, non-locking armrest storage with interior 12V power outlet and LED edge-lit USB connection, console lid tissue holder and storage tray with anodised shifter bezel. Rear of console features A/C vent controls, rear seat heat controls (when equipped) trol Electronic, with steering wheel-mounted controls ray System Radio station presets, last station settings, driver's seat position, exterior mirrors, power tilt/telescoping steering wheel settings for two drivers, actuated from driver's door panel for each unique key fob Flipper Glass with window wiper/washer with fixed intermittent, electric defroster Power, with remote up/down control via the fob key (packaged with Luxury Group II) Glove box lamp, courtesy door lamps, rear-passenger overhead reading/courtesy lamps Illuminated Entry System; activated by Remote Keyless Entry system or by pulling an exterior door-handle Auto-dimming rearyiew with microphone	•	• • • • • • • • • • • • • • • • • • •	•
Cargo Area Consoles Cruise Con Jeep Memo Liftgate Lighting Mirrors Power Outl	Carpeted, includes luggage compartment scuff plate, removable waterproof load floor panel with storage tray and 4 cargo tie-down loops in floor, cargo compartment cover, cargo trim panel with passenger side storage net, 2 utility hooks, storage bin for jack & tools Overhead front with two aimable LED map lamps, two dome lamps, sunglasses storage bin and power sunroof/sunshade controls (when equipped) Full-length front floor console with two illuminated, removable/washable cup holder mats, non-locking armrest storage with interior 12V power outlet and LED edge-lit USB connection, console lid tissue holder and storage tray with anodised shifter bezel. Rear of console features A/C vent controls, rear seat heat controls (when equipped) Tol Electronic, with steering wheel-mounted controls Try System Radio station presets, last station settings, driver's seat position, exterior mirrors, power tilt/telescoping steering wheel settings for two drivers, actuated from driver's door panel for each unique key fob Flipper Glass with window wiper/washer with fixed intermittent, electric defroster Power, with remote up/down control via the fob key (packaged with Luxury Group II) Glove box lamp, courtesy door lamps, rear-passenger overhead reading/courtesy lamps Illuminated Entry System; activated by Remote Keyless Entry system or by pulling an exterior door-handle Auto-dimming rearview with microphone ets 12-volt auxillary (2 ignition-fed/1 battery-fed power point)		· · · · · · · · · · · · · · · · · · ·	•
Cargo Area Consoles Cruise Con Jeep Memo Liftgate Lighting Mirrors Power Outl	Carpeted, includes luggage compartment scuff plate, removable waterproof load floor panel with storage tray and 4 cargo tie-down loops in floor, cargo compartment cover, cargo trim panel with passenger side storage net, 2 utility hooks, storage bin for jack & tools Overhead front with two aimable LED map lamps, two dome lamps, sunglasses storage bin and power sunroof/sunshade controls (when equipped) Full-length front floor console with two illuminated, removable/washable cup holder mats, non-locking armrest storage with interior 12V power outlet and LED edge-lit USB connection, console lid tissue holder and storage tray with anodised shifter bezel. Rear of console features A/C vent controls, rear seat heat controls (when equipped) Tol Electronic, with steering wheel-mounted controls Try System Radio station presets, last station settings, driver's seat position, exterior mirrors, power tilt/telescoping steering wheel settings for two drivers, actuated from driver's door panel for each unique key fob Flipper Glass with window wiper/washer with fixed intermittent, electric defroster Power, with remote up/down control via the fob key (packaged with Luxury Group II) Glove box lamp, courtesy door lamps, rear-passenger overhead reading/courtesy lamps Illuminated Entry System; activated by Remote Keyless Entry system or by pulling an exterior door-handle Auto-dimming rearview with microphone ets 12-volt auxillary (2 ignition-fed/1 battery-fed power point)		· · · · · · · · · · · · · · · · · · ·	•
Cargo Area Consoles Cruise Con Jeep Memo Liftgate Lighting Mirrors Power Outl	Carpeted, includes luggage compartment scuff plate, removable waterproof load floor panel with storage tray and 4 cargo tie-down loops in floor, cargo compartment cover, cargo trim panel with passenger side storage net, 2 utility hooks, storage bin for jack & tools Overhead front with two aimable LED map lamps, two dome lamps, sunglasses storage bin and power sunroof/sunshade controls (when equipped) Full-length front floor console with two illuminated, removable/washable cup holder mats, non-locking armrest storage with interior 12V power outlet and LED edge-lit USB connection, console lid tissue holder and storage tray with anodised shifter bezel. Rear of console features A/C vent controls, rear seat heat controls (when equipped) trol Electronic, with steering wheel-mounted controls ray System Radio station presets, last station settings, driver's seat position, exterior mirrors, power tilt/telescoping steering wheel settings for two drivers, actuated from driver's door panel for each unique key fob Flipper Glass with window wiper/washer with fixed intermittent, electric defroster Power, with remote up/down control via the fob key (packaged with Luxury Group II) Glove box lamp, courtesy door lamps, rear-passenger overhead reading/courtesy lamps Illuminated Entry System; activated by Remote Keyless Entry system or by pulling an exterior door-handle Auto-dimming rearyiew with microphone		· · · · · · · · · · · · · · · · · · ·	•

(1) Always sit properly in the seat with the seat belt fastened. Always observe the passenger air bag indicator lamp to determine if the Occupant Classification System (OCS) is appropriate. Children 12 and under should always be in the backseat correctly using an infant or child restraint system or the seat belt positioned correctly for the child's age and weight. (2) No system, no matter how sophisticated, can repeal the laws of physics or overcome careless driving actions. Performance is limited by available traction control, which snow, ice and other conditions can affect. When the ESC warning lamp flashes, the driver needs to use less throttle and adapt speed and driving behaviour to prevailing road conditions. Always drive carefully, consistent with conditions. Always wear your seat belt. (3) Always check entire surroundings before reversing. (4) Requires Uconnect Phone. (5) Never program while driving, GPS mapping may not be detailed in all areas or reflect current road regulations. See dealer for details. (6) Nust use Bluetooth* compatible phone. (7) When properly equipped. See dealer for details. (8) Full leather on seating surfaces. Synthetic leather on outer surfaces.

INTERIC	R (CONTINUED)	Laredo	Limited	Overland
Seats	Heated front seats —	•	•	•
	Heated second row seats —		•	•
	Ventilated front seats—			
	8-way driver and front-passenger power seat adjustment and 4-way power lumbar-adjustment—	•		
	8-way driver, with memory, 8-way front-passenger power seat and 4-way power lumbar - adjustment ————————————————————————————————————			
	Rear 60/40 single-action split-folding seat backs with three height-adjustable head restraints,		Ť	
	fold out armrest with cup holders —	•	•	
Steering C	olumn Tilt/telescopic steering column (power adjustable on Limited and Overland)	•	•	•
Steering W	heel Leather-wrapped with audio, trip computer, EVIC, voice-recognition and cruise controls ———		•	
	Wood and leather-wrapped with audio, trip computer, EVIC, voice-recognition and cruise controls –		Р	
A.C. ala	Heated (packaged with Luxury Group II) ——————————————————————————————————		-	
Windows	Power with driver and front-passenger one-touch auto-up/down	_		
SAFETY	AND SECURITY			
Adaptive C	ruise Control (ACC) (late availability) ————————————————————————————————————			
Air Bags ⁽¹⁾	Advanced multi-stage, driver and front-passenger —	•	•	
	Advanced side-curtain with roll detection system for front and rear outboard occupants	•	•	•
	Advanced supplemental front-seat side and driver knee-bolster air bags ————————————————————————————————————	•	•	•
	Monitoring and Rear Cross-Path Detection System (late availability)			•
Brakes	4-wheel disc anti-lock brake system (ABS)	•	•	
Door Lock	s Power with illuminated controls, programmable, child-protection rear			
	Accident Response System (EARS) ————————————————————————————————————	Ť	Ť	
	Roll Mitigation (FRM), Trailer Sway Control (TSC), Rain Brake Support, Ready Alert Braking and			
	Electronic Brake Distribution (EBD) ————————————————————————————————————	•	•	
orward C	ollision Warning (FCW) (late availability) —			•
ParkSense	Front and rear parking assistance system with sensors and audio-visual indicators —————		•	•
ParkView®	Reversing Camera® ————————————————————————————————————	•	•	•
Keyless Er	ter-N-Go Push-button ignition system with proximity entry ————————————————————————————————————	•	•	•
Security A	arm Monitors doors, flipper glass and liftgate; includes Sentry Key engine immobiliser ————	•	•	
Premium S	ecurity Alarm Monitors doors, flipper glass and liftgate; includes Sentry Key engine- immobiliser and interior intrusions sensor————————————————————————————————————			
Tvre Press	ure Monitoring System Features tyre valve stem-mounted sensors that monitor pressure and			
131011000	display warning in instrument cluster if pressure is too low —————————————————————————————————	•		
Tyre Press	ure Monitoring Display System Features tyre valve stem-mounted sensors that monitor and			
	display (in EVIC) individual tyre pressures for all four rotating tyres and warns if pressure is - too low —————————————————————————————————			
LICONNE	CCT MULTIMEDIA			
OCCIVINE	OT MOETIMEDIA			
Media Cer	tre Radios Media Centre 431 CD/DVD/HDD radio with 16.5 cm touch screen, 30GB hard-			
	drive (6,700 song capacity), Voice Command ⁽⁴⁾ and audio jack	•	•	
	Media Centre 731N CD/DVD/HDD/NAV radio® with 16.5 cm touch screen, GPS navigation, 30GB hard drive (4,250 song capacity), Voice Command® and audio jack (packaged in-			
	Luxury Group II)		0	
Audio Syst	em 6-speaker system ————————————————————————————————————	•		
	9 Alpine® premium speakers plus subwoofer with 506-watt digital amplifier ————————————————————————————————————		•	•
Uconnect	Phone® Hands-free calling with Address Sync, Bluetooth®and Voice Command®	•	•	•
PACKAG	ES			
Luxury Gro	up II Power Liftgate and Heated Steering Wheel		0	
	dventure II Fuel tank, transfer case, underbody and front suspension skid plates. Quadra-Drive II			
	4WD system, rear Electronic Limited Slip Differential (ELSD), 3.45 axle ratio, 230mm rear-axle,			
	265/60 R18 BSW All-terrain tyres, 18 x 8-inch polished aluminium wheels (available-on 5.7L V8 only)—	-	0	(
Rear DVD	Entertainment Centre Power sunroof (deletes dual-pane panoramic sunroof), rear overhead			
	console and rear seat video system ————————————————————————————————————			(

Jeep

GENUINE ACCESSORIES BY MOPAR



ROOF BOX CARGO CARRIER. Increase you cargo capacity with this tough, locking thermoplastic carrier.



ROOF-MOUNT BIKE CARRIER. Transport your bikes securely with this fork-mounted bike carrier. Featuring a light weight aluminium design, this carrier easily adjusts to fit all types of forks. Mounts to Sports Utility Bars (sold separately).



SATIN BLACK TUBULAR SIDE STEPS. Get a step up in style while getting in and out of your Grand Cherokee with ease. Extra-wide stepping surfaces also help prevent slipping. Also available in chrome.



REAR HATCH TENT. Tent attaches to the rear of your vehicle for maximum storage and sleeping space or stands alone, if desired.

For a full accessories range brochure visit your dealer or jeep.com.au

