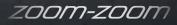


 ${}^{\textcircled{\sc op}}$


MX-5





IMAGINATION DRIVES US

CONTENTS



Imagination is the world's most valuable resource. It's our window to the future, because if we can imagine it, we can create it. Mazda is built on a foundation of imagination and ingenuity. It's the fuel behind all we create and achieve. It has given us SKYACTIV TECHNOLOGY, 'KODO – Soul of Motion' design and countless successes that once existed only in someone's imagination. These pages show how imagination is an integral part of our innovative cars.



04	INTRODUCTION				
06	EXTERIOR				
08	INTERIOR				
10	DYNAMICS				
12	SKYACTIV TECHNOLOGY				
14	CONNECTIVITY				
16	i-ACTIVSENSE				
18	MODELS				
26	SPECIFICATIONS				
30	CONFIDENCE				
31	COLOUR & TRIM				

MX-5



DRIVING TRANSFORMED

Mazda MX-5 is Zoom-Zoom in its purest form. Lighter and more streamlined than ever, the open-top MX-5 brings car and driver together in the true spirit of 'Jinba Ittai' - the philosophy of 'horse and rider as one.' The lean, muscular lines of 'KODO - Soul of Motion' design capture the moment energy becomes motion, while the uncluttered interior is designed to feel like an extension of the driver. Mazda MX-5's reputation for driving pleasure is heightened even further with the outstanding performance of SKYACTIV TECHNOLOGY, along with the added confidence of i-ACTIVSENSE advanced safety technologies. As the world's most popular lightweight sports car for over two decades, iconic Mazda MX-5 excites every sense like only a true roadster can.









DESIGNED FOR THE DRIVER

MX-5 captures Mazda's signature KODO Design philosophy in its most exciting form, with every angle and contour poised for action. For wind-in-the-hair exhilaration, the roof glides seamlessly away from view with the push of a button or one-handed manual lowering in soft-top models. When closed, the roof reinforces MX-5's striking

shape, with the new RF hard-top models featuring a classic fastback silhouette. Incorporating true sports car elements with the spirit of its three previous generations, MX-5 commands a striking road presence.



KODO : SOUL of MOTION





CAR AND DRIVER BECOME ONE

Mazda MX-5 is the epitome of the driver's car, with every element carefully designed to evoke the feeling of being at one with the vehicle. Interior panels featuring matching exterior paintwork comfortably envelop the driver for a sport-luxe feel in the cockpit. Understated, quality finishes like nappa leather feature throughout, while symmetrically arranged controls are positioned for optimal driving position and comfort. In the RF model, you'll experience reduced cabin noise, along with one of the world's fastest roof opening and closing times. Everything about the uncluttered, driver-focused interior has been considered to maximise the driving pleasure of the roadster experience.



THE EVOLUTION OF JINBA ITTAI

The intuitive relationship between car and driver can be felt in the ultra-responsive handling of Mazda MX-5. The new generation has experienced a significant weight loss, yet an increased sense of rigidity. An enhanced feeling of balance and control is a result of perfect 50:50 front-rear weight distribution. With a lowered centre of gravity and the engine brought closer to the vehicle's centre, you experience responsiveness and stability resulting in the purest embodiment of Jinba Ittai yet. The car becomes a true extension of the driver, responding with innate agility to every command.

SKYACTIV TECHNOLOGY UNLEASH PURE PERFORMANCE

Mazda's breakthrough SKYACTIV TECHNOLOGY unleashes outstanding power and efficiency for an exhilarating drive. Every vehicle aspect is heightened to dial up sports performance, while unlocking superior handling and improved fuel economy. SKYACTIV TECHNOLOGY enhances everything from the engine to the transmission to the chassis, achieving superior handling, stability and responses in all driving conditions.



SKYACTIV-G 1.5L

The new generation 1.5L SKYACTIV-G petrol engine features direct injection with a unique piston design to promote more effective fuel combustion - boosting power and fuel economy while lowering emissions. Unleashing powerful performance with the feel of a broad torque range, the redesigned engine block delivers powerful acceleration well into the high RPM range, with a compression ratio of 13.0:1 when running on high-octane fuel.



SKYACTIV-MT

The newly developed 6-speed SKYACTIV-MT manual transmission delivers a lively performance and superior fuel economy. As one of the world's lightest transmissions, it's helped keep Mazda MX-5's weight down.



SKYACTIV-BODY

The new Mazda MX-5 SKYACTIV-BODY is assembled with materials explicitly selected to keep it light, yet rigid. Constructed from a combination of ultra-high tensile steel and high-strength aluminium, the body is designed with integrity to be strong without bulk. The high-strength SKYACTIV-BODY is engineered to minimise harm in the event of a collision. Front airbags for both passengers come as standard, and side airbags with head-protecting cells safeguard against impact even with the top down.





SKYACTIV-G 2.0L

Developed to offer driving pleasure in all conditions, the SKYACTIV-G 2.0L engine delivers maximum torque with impressive fuel economy. The reduced weight and greater combustion efficiency means the driver gets an engine they can always count on in the high RPM range.



SKYACTIV-CHASSIS

The development of the Mazda MX-5 SKYACTIV-CHASSIS was focused on achieving superior handling and stability, with faithful responses in every driving situation. The vehicle's posture has been crafted for flawless cornering, acceleration and braking to engage in a harmonious conversation with the open road.

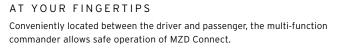
THE CONTROL CENTRE OF YOUR DRIVING UNIVERSE

Mazda's on-board infotainment system, MZD Connect, links your smartphone via Bluetooth[®] so you can access your music, contacts and social networks from a single screen. Switch between audio and Satellite Navigation with the intuitive central dial of the multi-function commander.

In addition to the standard-equipment 6-speaker configuration, Mazda MX-5 is also available with a premium 9-speaker Bose® sound system. Both configurations feature 45mm driver's side headrest speakers, with the 9-speaker system featuring a subwoofer and headrest speakers for the passenger. Jointly developed with Bose® the exclusive system is designed to produce stunning sound quality, even with the top down. The USB and Bluetooth®-compatible unit also supports audio playback from iPods and other portable audio devices. To check the compatibility of your Bluetooth® device (particularly your mobile phone), visit www.mazda.com.au/Bluetooth or consult your Mazda Dealer for further information.



Sec. 1	
AM	
aha	
Pandora	
Stitcher	
Bluetooth	
States and	



ONLINE ON THE MOVE MZD Connect allows you to bring your online world with you, including music subscription services like Pandora and Stitcher.













2.0L RF GT in Machine Grey Metallic.



DRIVE WITH CONFIDENCE

Development of the Mazda MX-5 focused on creating an exhilarating drive, while also maximising safety and driver peace of mind. The addition of i-ACTIVSENSE advanced safety technologies* give you even more confidence, with AFS, BSM and RCTA now standard across the range.

On inclines, Hill Launch Assist (HLA) keeps your brakes on momentarily for smooth take-offs. Maintain control in emergency braking situations with Dynamic Stability Control (DSC), which kicks in to assist steering. Traction Control System (TCS) limits skidding. Limited-Slip Differential (LSD) also comes as standard, applying equal torque to both wheels to minimise wheel-spin (MT only). Armed with the latest in safety aids, you can enjoy every thrilling drive with confidence.

*i-ACTIVSENSE safety technologies are driver assist technologies only and should not be used in place of skilled and safe driving practices. It is the driver's sole responsibility to constantly monitor vehicle surroundings and conditions and comply with all applicable laws at all times.



REAR CROSS TRAFFIC ALERT (RCTA)

Assists you when you're reversing from a parking space, warning if a car is approaching from either side of your vehicle. The LED icon on both mirrors is accompanied by a beeping alert.

Standard across the range.

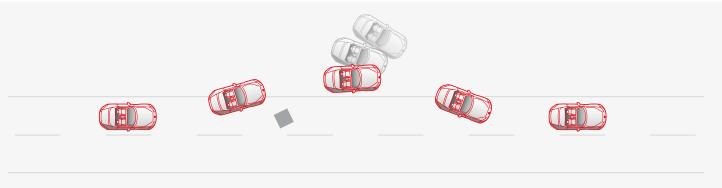
RF GT only.



BLIND SPOT MONITORING (BSM)

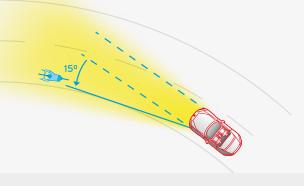
By scanning external mirrors' blind spots, radars detect any unseen vehicles to help you avoid making hazardous lane changes. LED icon on the relevant mirror is accompanied by a warning beeper.

Standard across the range.

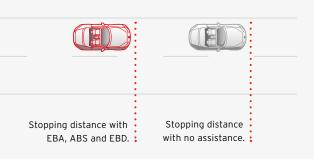


SAFETY REFLEX

Maintain control in an emergency braking situation with Dynamic Stability Control (DSC), which kicks in to assist steering. Traction Control System (TCS) limits skidding.



ADAPTIVE FRONT-LIGHTING SYSTEM (AFS) The powerful LED headlamps swivel up to 15 degrees in the direction you're steering, revealing more of the corner.



ADVANCED ELECTRONIC BRAKING

ABS brakes feature Electronic Brake-force Distribution (EBD), which matches braking to vehicle load, while Emergency Brake Assist (EBA) boosts stopping power when emergency braking is sensed. An Emergency Stop Signal (ESS) activates the hazard lights to warn following drivers of sudden deceleration.

MX-5 1.5L ROADSTER & ROADSTER GT



1.5L SOFT-TOP FEATURES

ROADSTER

- » 16 inch alloy wheels (silver) with 195/50 tyres
- **»** Cloth soft-top
- » Headlamps (LED)
- Power mirrors (body coloured) **»**
- » Air-conditioning
- Cruise control »
- » Seat trim: black cloth
- » 7-inch touchscreen display (MZD Connect)
- Audio system with: AM/FM tuner **»** and 6 speakers
- » Bluetooth[®] hands-free phone and audio capability⁺
- » Internet radio integration (Pandora,® Stitcher[™] and Aha[™])

POWERTRAIN

SKYACTIV-G

- » 1.5 litre in-line 4 cylinder 16 valve DOHC SV-T petrol engine
- » Drivetrain: RWD

18

- » Fuel consumption (combined): 6.1L/100km[‡] (manual) or 6.4L/100km[‡] (auto)
- » Max power: 96kW @ 7,000rpm
- Max torque: 150Nm @ 4,800rpm >>
- » Transmission: 6-speed manual (SKYACTIV-MT) or 6-speed auto
- * Blind Spot Monitoring is a driver assist technology only and should not be used in place of skilled and safe driving practices. + Please check the compatibility of your Bluetooth® device (particularly your mobile phone) with the specific Mazda vehicle you intend to purchase as not all devices operate correctly. Visit www.mazda.com.au/Bluetooth or consult your Mazda Dealer for further information.
- § Leather interior includes some Maztex material on selected high impact surfaces.
- + Fuel consumption figures are based on ADR 81/02 test results. They are useful in comparing the fuel consumption of different vehicles. They may not be the fuel consumption achieved in practice. This will depend on traffic and road conditions and how the vehicle is driven.

- » Multi-function commander control
- » Satellite navigation » Airbags SRS: front and side
- (driver and passenger)
- » Blind Spot Monitoring (BSM)*
- » Limited-Slip Differential (MT only) Tyre Pressure Monitoring System » (TPMS)
- ROADSTER GT ADDITIONAL TO ROADSTER
- » 16 inch alloy wheels (gunmetal) with 195/50 tyres

1.5L Roadster GT in Soul Red Metallic.

- » Daytime running lamps (LED)
- » Headlamps auto on/off
- » Power mirrors (piano black with heating)
- » Rain-sensing wipers
- » Seat trim: black or tan leather§
- » Front seats with: heating function
- » Climate control air-conditioning
- Rear-view mirror with auto >> dimming function
- » Premium Bose[®] 203 watt amplifier with 9 speakers
- » Advanced keyless entry





A SLEEK ADDITION 16-inch alloy wheels (gunmetal) with sleek, uncomplicated styling are made for performance first.



ALL AT YOUR FINGERTIPS MZD Connect offers touchscreen connectivity and a large screen for easy viewing.







EXTENDED VISION

Blind Spot Monitoring* detects unseen vehicles during lane changes, alerting you with audio and visual cues.



DAZZLING BY DESIGN Sleek LED headlamps complement the bold front styling for striking street appeal.

2.0L ROADSTER & ROADSTER GT



2.0L SOFT-TOP FEATURES

ROADSTER

- » 17 inch alloy wheels (gunmetal) with 205/45 tyres
- » Cloth soft-top

»

»

» Headlamps (LED)

» Air-conditioning

and 6 speakers

(MZD Connect)

» 7-inch touchscreen display

» Bluetooth[®] hands-free phone

and audio capability⁺

» Cruise control

» Daytime running lamps (LED)

Audio system with: AM/FM tuner

» Power mirrors (piano black)

Seat trim: black cloth

 Airbags SRS: front and side (driver and passenger)

(TPMS)

»

»

» Blind Spot Monitoring (BSM)*

» Internet radio integration

Satellite navigation

(Pandora[®], Stitcher[™] and Aha[™])

Multi-function commander control

» Limited-Slip Differential (MT only)
 » Tyre Pressure Monitoring System

ROADSTER GT ADDITIONAL TO ROADSTER

» 17 inch alloy wheels (bright silver) with 205/45 tyres

2.0L Roadster GT in Ceramic Metallic.

- » Headlamps auto on/off
- » Power mirrors (body coloured with heating)
- » Rain-sensing wipers
- » Seat trim: black or tan leather§
- » Front seats with: heating function
- » Climate control air-conditioning
- » Rear-view mirror with auto dimming function
- » Premium Bose[®] 203 watt amplifier with 9 speakers
- » Advanced keyless entry





LOOKS TO THRILL 17-inch alloy wheels (bright silver) enhance without distracting, for the ultimate sports car accessory.



POWERTRAIN

SKYACTIV-G

- » 2.0 litre in-line 4 cylinder 16 valve DOHC SV-T petrol engine
- » Drivetrain: RWD

20

- » Fuel consumption (combined): 6.9L/100km[‡] (manual) or 7.1L/100km[‡] (auto)
- » Max power: 118kW @ 6,000rpm
- » Max torque: 200Nm @ 4,600rpm
- » Transmission: 6-speed manual (SKYACTIV-MT) or 6-speed auto


* Blind Spot Monitoring is a driver assist technology only and should not be used in place of skilled and safe driving practices.
 † Please check the compatibility of your Bluetooth[®] device (particularly your mobile phone) with the specific Mazda vehicle you intend to purchase as not all devices operate correctly. Visit www.mazda.com.au/Bluetooth or consult your Mazda Dealer for further information.
 § Leather interior includes some Maztex material on selected high impact surfaces.

- Leather interior includes some Maztex material on selected high impact surfaces.
- Fuel consumption figures are based on ADR 81/02 test results. They are useful in comparing the fuel consumption of different vehicles. They may not be the fuel consumption achieved in practice. This will depend on traffic and road conditions and how the vehicle is driven.




MAKE SOME NOISE Jointly developed with Bose,[®] the premium 9 speaker audio system produces stunning sound quality even with the top down. (Roadster GT only)

Maint clima





MADE FOR CRUISING Cruise control maintains a consistent speed for a comfortable drive that can also save you fuel.



A PERFECT CABIN CLIMATE Maintain a comfortable environment all year around with climate control adjusted to your preference. (Roadster GT only) 21



2.0L RF in Crystal White Pearl.

2.0L RF FEATURES

- » 17 inch alloy wheels (gunmetal) with 205/45 tyres
- » Body coloured retractable roof
- Daytime running lamps (LED) **»**
- » Headlamps (LED)
- » Power mirrors (piano black)
- » Seat trim: black cloth
- » Air-conditioning
- » Cruise control
- » Audio system with: AM/FM tuner and 6 speakers
- » 7-inch touchscreen display (MZD Connect)

- » Bluetooth® hands-free phone and audio capability⁺
- » Internet radio integration (Pandora[®] Stitcher[™] and Aha[™])
- **»** Multi-function commander control
- » Satellite navigation
- **»** Airbags SRS: front and side (driver and passenger)
- Blind Spot Monitoring (BSM)* **»**
- Limited-Slip Differential (MT only) » » Tyre Pressure Monitoring System (TPMS)

00



CRAFTED FOR QUALITY Experience the comfort of high quality black cloth seat trim edged with red contrast stitching.





POWERTRAIN

SKYACTIV-G

- » 2.0 litre in-line 4 cylinder 16 valve DOHC SV-T petrol engine
- » Drivetrain: RWD
- » Fuel consumption (combined): 7.0L/100km[‡] (manual) or 7.4L/100km[‡] (auto)
- » Max power: 118kW @ 6,000rpm
- » Max torque: 200Nm @ 4,600rpm
- » Transmission: 6-speed manual (SKYACTIV-MT) or 6-speed auto

* Blind Spot Monitoring is a driver assist technology only and should not be used in place of skilled and safe driving practices. + Please check the compatibility of your Bluetooth® device (particularly your mobile phone) with the specific Mazda vehicle you intend to

purchase as not all devices operate correctly. Visit www.mazda.com.au/Bluetooth or consult your Mazda Dealer for further information.

+ Fuel consumption figures are based on ADR 81/02 test results. They are useful in comparing the fuel consumption of different vehicles. 22 They may not be the fuel consumption achieved in practice. This will depend on traffic and road conditions and how the vehicle is driven. 7

BE SEEN

LED daytime running lamps make you more visible to other drivers.





WHERE TO NEXT? Relax and enjoy the drive with satellite navigation that's mapped out the journey for you.

TOUCH THE SKY One of the world's fastest roof opening and closing times, all with the push of a button.





» Premium Bose® 203 watt amplifier

» Adaptive Front-lighting System (AFS)

with 9 speakers

Satellite navigation

» Advanced keyless entry

»

2.0L RF GT in Machine Grey Metallic with black roof.

2.0L GT RF FEATURES

RF GT ADDITIONAL TO RF

- » Body coloured or black retractable roof
- » Headlamps auto on/off
- » Power mirrors (body coloured with heating)
- » Rain-sensing wipers
- » Seat trim: black or tan leather, or chroma brown nappa leather§
- » Front seats with: heating function
- » Climate control air-conditioning
- » Rear-view mirror with auto dimming function

POWERTRAIN

SKYACTIV-G

- » 2.0 litre in-line 4 cylinder 16 valve DOHC SV-T petrol engine
- » Drivetrain: RWD
- » Fuel consumption (combined): 7.0L/100km[‡] (manual) or 7.4L/100km[‡] (auto)
- » Max power: 118kW @ 6,000rpm
- » Max torque: 200Nm @ 4,600rpm
- » Transmission: 6-speed manual (SKYACTIV-MT) or 6-speed auto

\$ Leather interior includes some Maztex material on selected high impact surfaces. Chroma brown nappa leather only available with black roof.

- + Fuel consumption figures are based on ADR 81/02 test results. They are useful in comparing the fuel consumption of different vehicles.
- 24 They may not be the fuel consumption achieved in practice. This will depend on traffic and road conditions and how the vehicle is driven.





SPORT CLASSIC Choose between classic body-coloured or two-toned black roof for more sporty appeal.



A WARM WELCOME Heated front seats keep you warm even with the top down.

LIGHT THE WAY Adaptive Front-lighting System adjusts headlamp direction for better road vision.



A LUXURIOUS TOUCH

Get comfortable in supple seats finished in high quality chroma brown nappa leather.§



25

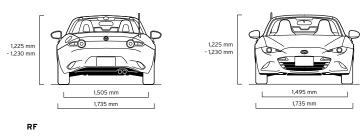
Powertrain		1.5L 14 Petrol	2.0L I4 Petrol		2.0L 14 Petrol RF	
Bore and stroke (mm)		74.5 x 85.8	83.5 x 91.2		83.5 x 91.2	
Compression ratio		13.0 : 1	13.0 : 1		13.0 : 1	
Drivetrain		RWD	RWD		RWD	
Emissions standard		Euro stage V	Euro stage V		Euro stage V	
Engine capacity (cc)		1,496	1,998		1,998	
Engine type		1.5 litre in-line 4 cylinder 16 valve DOHC S-VT petrol (SKYACTIV-G) engine	2.0 litre in-line 4 cylinder 16 valve DOHC S-VT petrol (SKYACTIV-G) engine		2.0 litre in-line 4 cylinder 16 valve DOHC S-VT petrol (SKYACTIV-G) engine	
Fuel consumption (I/100km) [‡] :	Manual (combined)	6.1	6.9		7.0	
	Auto (combined)	6.4	7.1		7.4	
Fuel system		Electronic direct injection	Electronic direct injection		Electronic direct injection	
Fuel tank capacity (litres)		45	45		45	
Gear ratio - Manual/Auto:	1st	5.087 / 3.538	5.087 / 3.538		5.087 / 3.538	
	2nd	2.991 / 2.060	2.991 / 2.060		2.991 / 2.060	
	3rd	2.035 / 1.404	2.035 / 1.404		2.035 / 1.404	
	4th	1.594 / 1.000	1.594 / 1.000		1.594 / 1.000	
	5th	1.286 / 0.713	1.286 / 0.713		1.286 / 0.713	
	6th	1.000 / 0.582	1.000 / 0.582		1.000 / 0.582	
	Reverse	4.696 / 3.168	4.696 / 3.168		4.696 / 3.168	
	Final drive	2.866 / 4.100	2.866 / 3.454		2.866 / 3.454	
Maximum power (kW @ rpm)		96 @ 7,000	118 @ 6,000		118 @ 6,000	
Maximum torque (Nm @ rpm)		150 @ 4,800	200 @ 4,600		200 @ 4,600	
Recommended fuel		Premium unleaded (95RON or higher)	Premium unleaded (95RON or higher)		Premium unleaded (95RON or hig	
Throttle control		Electronic (drive-by-wire)	Electronic (drive-by-wire)		Electronic (drive-by-wire)	
Transmission:	Manual	6-speed (SKYACTIV-MT)	6-speed (SKYACTIV-MT)		6-speed (SKYACTIV-MT)	
	Auto	6-speed	6-speed		6-speed	
Chassis and Powertrain Tech	inologies		Roadster	Roadster GT	RF	RF GT
•	selection		•	•	•	•
Automatic transmission drive	Automatic transmission kickdown switch					
	own switch		•	•	•	•
Automatic transmission kickdo			•	•	•	•
Automatic transmission drive Automatic transmission kickdo Double-pinion electric power a Hill Launch Assist (HLA)			•	•	•	•
Automatic transmission kickdo Double-pinion electric power a	assist steering		•	• • • • • • • • • • • • • • • • • • • •	• • • • • • •	• • • • •
Automatic transmission kickdo Double-pinion electric power a Hill Launch Assist (HLA)	assist steering ual only)		•	•	•	• • • • • •
Automatic transmission kickdo Double-pinion electric power a Hill Launch Assist (HLA) Limited-Slip Differential (manu	assist steering ual only)		•	• • • • • • • • • • • • • • • • • • • •	•	• • • • • • • • • • • • • • • • • • • •
Automatic transmission kickdo Double-pinion electric power a Hill Launch Assist (HLA) Limited-Slip Differential (manu Paddle shift gear control (auto	assist steering ual only)			• • • • • • • • • • • • • • • • • • • •	• • • • • • • •	• • • •
Automatic transmission kickdo Double-pinion electric power a Hill Launch Assist (HLA) Limited-Slip Differential (manu Paddle shift gear control (auto SKYACTIV-BODY	assist steering ual only)			• • • • • • • • • • • • • • • • • • • •	• • • • •	• • • •
Automatic transmission kickdo Double-pinion electric power a Hill Launch Assist (HLA) Limited-Slip Differential (manu Paddle shift gear control (auto SKYACTIV-BODY	assist steering ual only)		e e e e e e e e e r r Roadster	• • • • • • • • • • • • •	• • • • • • •	• • • • • • •
Automatic transmission kickdo Double-pinion electric power a Hill Launch Assist (HLA) Limited-Slip Differential (manu Paddle shift gear control (auto SKYACTIV-BODY SKYACTIV-CHASSIS	assist steering ual only)	⊷speed manual	•	• • • • • Roadster GT	• • • • • • • • •	• • • • • RF GT
Automatic transmission kickdo Double-pinion electric power a Hill Launch Assist (HLA) Limited-Slip Differential (manu Paddle shift gear control (auto SKYACTIV-BODY SKYACTIV-CHASSIS Model Availability	ussist steering ual only) o only)		•	 • • • • • Roadster GT • • 	 . .	• • • • • • • • • • • • • • • • • • •

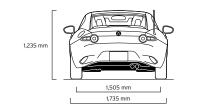
2.0L I4 Petrol RWD / 6-speed automatic


Chassis		Roadster	Roadster GT	RF	RF GT	
Brake diameter (mm):	Front 1.5L I4 Petrol RWD	258	258	-	-	
	Front 2.0L I4 Petrol RWD	280	280	280	280	
	Rear 1.5L I4 Petrol RWD	255	255	-	-	
	Rear 2.0L I4 Petrol RWD	280	280	280	280	
Brake type:	Front		Ventilated disc			
	Rear		Solid disc			
Suspension:	Front		Double wishbone			
	Rear		Multi-link			
Turning circle kerb to kerb (m) 9.4		9.4	9.4	9.4	9.4	
Tyre size:	1.5L I4 Petrol RWD	195/50 R16	195/50 R16	-	-	
	2.0L I4 Petrol RWD	205/45 R17	205/45 R17	205/45 R17	205/45 R17	
Tyre index:	1.5L I4 Petrol RWD	84V	84V	-	-	
	2.0L I4 Petrol RWD	84W	84W	84W	84W	
Wheel size:	1.5L I4 Petrol RWD	16 X 6.5 J	16 X 6.5 J	-	-	
	2.0L I4 Petrol RWD	17 x 7.0 J	17 x 7.0 J	17 x 7.0 J	17 x 7.0 J	
Wheel type		Alloy	Alloy	Alloy	Alloy	
Weight and Capacities		Roadster	Roadster GT	RF	RF GT	
Cargo room volume (litres)		130	130	127	127	
Kerb weight (kg):	1.5L I4 Petrol RWD / 6-speed manual	1,009	1,009	-	-	
	1.5L I4 Petrol RWD / 6-speed automatic	1,032	1,032	-	-	
	1.5L 14 Petrol RWD / 6-speed automatic 2.0L 14 Petrol RWD / 6-speed manual	1,032 1,033	1,032 1,033	- 1,080	- 1,080	
Dimensions	2.0L I4 Petrol RWD / 6-speed manual	1,033	1,033	1,080	1,080	
	2.0L I4 Petrol RWD / 6-speed manual 2.0L I4 Petrol RWD / 6-speed automatic	1,033 1,057	1,033 1,057	1,080 1,106	1,080 1,106	
Dimensions Ground clearance unladen (mm	2.0L I4 Petrol RWD / 6-speed manual 2.0L I4 Petrol RWD / 6-speed automatic	1,033 1,057 Roadster	1,033 1,057 Roadster GT	1,080 1,106 RF	1,080 1,106 RF GT	
	2.0L I4 Petrol RWD / 6-speed manual 2.0L I4 Petrol RWD / 6-speed automatic	1,033 1,057 Roadster 140	1,033 1,057 Roadster GT 140	1,080 1,106 RF	1,080 1,106 RF GT	
Ground clearance unladen (mm	2.0L I4 Petrol RWD / 6-speed manual 2.0L I4 Petrol RWD / 6-speed automatic	1,033 1,057 Roadster 140 150	1,033 1,057 Roadster GT 140 150	1,080 1,106 RF - 150	1,080 1,106 RF GT - 150	
Ground clearance unladen (mm Overall length (mm)	2.0L I4 Petrol RWD / 6-speed manual 2.0L I4 Petrol RWD / 6-speed automatic	1,033 1,057 Roadster 140 150 3,915	1,033 1,057 Roadster GT 140 150 3,915	1,080 1,106 RF 150 3,915	1,080 1,106 RF GT - 150 3,915	
Ground clearance unladen (mm Overall length (mm) Overall width (mm)	2.0L I4 Petrol RWD / 6-speed manual 2.0L I4 Petrol RWD / 6-speed automatic 1.5L I4 Petrol RWD 2.0L I4 Petrol RWD 2.0L I4 Petrol RWD	1,033 1,057 Roadster 140 150 3,915 1,735	1,033 1,057 Roadster GT 140 150 3,915 1,735	1,080 1,106 RF 150 3,915	1,080 1,106 RF GT - 150 3,915	
Ground clearance unladen (mm Overall length (mm) Overall width (mm)	2.0L I4 Petrol RWD / 6-speed manual 2.0L I4 Petrol RWD / 6-speed automatic 1.5L I4 Petrol RWD 2.0L I4 Petrol RWD 1.5L I4 Petrol RWD 1.5L I4 Petrol RWD	1,033 1,057 Roadster 140 150 3,915 1,735 1,225	1,033 1,057 Roadster GT 140 150 3,915 1,735 1,225	1,080 1,106 RF 150 3,915 1,735 –	1,080 1,106 RF GT - 150 3,915 1,735 -	
Ground clearance unladen (mm Overall length (mm) Overall width (mm) Overall height (mm)	2.0L I4 Petrol RWD / 6-speed manual 2.0L I4 Petrol RWD / 6-speed automatic 1.5L I4 Petrol RWD 2.0L I4 Petrol RWD 1.5L I4 Petrol RWD 2.0L I4 Petrol RWD 2.0L I4 Petrol RWD	1,033 1,057 Roadster 140 150 3,915 1,735 1,225 1,230	1,033 1,057 Roadster GT 140 150 3,915 1,735 1,225 1,230	1,080 1,106 RF - 150 3,915 1,735 - 1,235	1,080 1,106 FF GT - 150 3,915 1,735 - 1,235	

Roadster

•







+ Fuel consumption figures are based on ADR 81/02 test results. They are useful in comparing the fuel consumption of different vehicles.

•

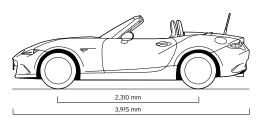
٠

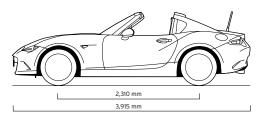
.

They may not be the fuel consumption achieved in practice. This will depend on traffic and road conditions and how the vehicle is driven.

26

SPECIFICATIONS





Exterior		Roadster	Roadster GT	RF	RF GT
Daytime running lamps (LED)		•*	•	•	•
Door handles (body coloure		•	•	•	•
Exhaust extensions		•	•	•	•
Front and rear bumpers (bo	dy coloured)	•	•	•	•
Green-tinted windscreen, sig	de and rear windows	•	•	•	•
Headlamps (LED)		•	•	•	•
Headlamps auto on/off func	tion	-	•	-	•
Power mirrors		•	•	•	•
Power mirrors (heated)		-	•	-	•
Power windows		•	•	•	•
Retractable Fastback (body coloured)		-	-	•	•
Retractable Fastback (black)		-	-	-	0
Soft-top (cloth)		•	•	-	-
Tail-lamps (LED)		•	•	•	•
Window demister (rear)		•	•	•	•
Wipers (front) 2-speed with	rain-sensing function	-	•	-	•
	variable intermittent function	•	-	•	-
Seats		Roadster	Roadster GT	RF	RF GT
Seat trim:	Black cloth	•	-	•	-
	Black leather§	-	•	-	•
	Tan leather§	-	0	-	0
	Chroma brown nappa leather§	-	-	-	0
Front seats with:	Heating function	-	•	-	•
	Rake and slide adjustment	•	•	•	•
	Tilt adjustment (driver)	•	•	•	•
Interior		Roadster	Roadster GT	RF	RF GT
Air-conditioning		•	-	•	-
Air-conditioning (climate co	ntrol)	-	•	-	•
Ambient temperature displa	зу	•	•	•	•
Critical function warning lig	hts/chimes	•	•	•	•
Cruise control		•	•	•	•
Cupholders		•	•	•	•
Instrument panel light dimm	her	•	•	•	•
Interior illumination:	Entry system with delayed fade	•	•	•	•
	Map reading spot lamps	•	•	•	•
	Power window switch	•	•	•	•
Leather-wrapped:	Gear shift knob	•	•	•	•
Leather-wrapped:		•	•	•	•
Leather-wrapped:	Handbrake handle				
Leather-wrapped:	Handbrake handle Steering wheel	•	•	•	•
	Steering wheel	•	•	•	•
One touch (down) power wir	Steering wheel		•	•	• • •
One touch (down) power wir Puncture repair kit	Steering wheel ndows	•	• • • • •	• • • •	• • • •
One touch (down) power wir Puncture repair kit Rear-view mirror with auto (Steering wheel ndows dimming function	• • • • •	• • • • • • • • • • • • • • • • • • • •	• • • • • •	• • • •
One touch (down) power win Puncture repair kit Rear-view mirror with auto o Tachometer and electronic o	Steering wheel ndows dimming function odometer/ tripmeter		• • • • • • • • • • • • • • • • • • • •	• • • • •	• • • • • • • • • • • • • • • • • • • •
Leather-wrapped: One touch (down) power win Puncture repair kit Rear-view mirror with auto of Tachometer and electronic of Tilt adjustable steering whe Trip computer	Steering wheel ndows dimming function odometer/ tripmeter		• • • • • • • • • • • • • • • • • • • •	• • • • •	• • • • • • • • • • • • • • • • • • • •

Infotainment 7-inch full colour touch screen display (MZD Connect) AM/FM tuner Auxiliary-audio input jack (3.5mm mini-stereo) $\mathsf{Bluetooth}^{\circledast}$ hands-free phone and audio capability^{\dagger} Internet radio integration (Pandora, $^{\odot}$ Stitcher $^{\rm TM}$ and Aha $^{\rm TM}$) Multi-function commander control Premium Bose® 203 watt amplifier and speakers Radio Data System (RDS) program information Satellite navigation Speakers (6) Speakers (9) Steering wheel-mounted audio controls USB-audio input port (iPod compatible) Safety and Security Adaptive Front-lighting System (AFS) Advanced keyless entry Advanced keyless push-button engine start Airbags SRS: Front Side Anti-lock Braking System (ABS) Blind Spot Monitoring (BSM) Dynamic Stability Control (DSC) Electronic Brake-force Distribution (EBD) Emergency Brake Assist (EBA) Emergency Stop Signal (ESS) Engine immobiliser High mount stop lamp Hill Launch Assist (HLA) Intrusion-minimising brake pedal Rear Cross Traffic Alert (RCTA) Remote central locking (2 transmitters) Seat-belt warning Seat-belts 3-point lap-sash Seat-belts (front) with pretensioners and load-limiters Side impact door beams Traction Control System (TCS) Tyre Pressure Monitoring System (TPMS)

● = Standard, ●* = Standard (2.0L I4 Petrol only), ○ = Option, - = Not available

§ Leather interior includes some Maztex material on selected high impact surfaces.

+ Please check the compatibility of your Bluetooth® device (particularly your mobile phone) with the specific Mazda vehicle you intend to

purchase as not all devices operate correctly. Visit www.mazda.com.au/Bluetooth or consult your Mazda Dealer for further information.

28

SPECIFICATIONS

Roadster	Roadster GT	RF	RF GT
•	•	•	•
•	•	•	•
•	•	•	•
•	•	•	•
•	•	•	•
•	•	•	•
-	•	-	•
•	•	•	•
•	•	•	•
•	-	•	-
-	•	-	•
•	•	•	•
•	•	•	•
Roadster	Roadster GT	RF	RF GT
-	-	-	•
-	•	-	•
•	•	•	•
•	•	•	•
•	•	•	•
•	•	•	•
•	•	•	•
•	•	•	•
•	•	•	•
•	•	•	•
•	•	•	•
•	•	•	•
•	•	•	•
•	•	•	•
•	•	•	•
•	•	•	•
•	•	•	•
•	•	•	•
•	•	•	•
•	•	•	•
•	•	•	•
•	•	•	•
•	•	•	•

ENJOY MAZDA MX-5 WITH CONFIDENCE

MAZDA MX-5 COLOUR AND TRIM



REST ASSURED - YOUR WARRANTY

The quality built into Mazda MX-5 is backed up by a 3-year, unlimited kilometre factory warranty and 6-year panel protection warranty.

MAINTAIN THAT ZOOM-ZOOM

Your Mazda MX-5 deserves the best in care. Servicing with Mazda Service Select gives your car the advantage of factory trained Service Technicians and advanced computer diagnostic systems. As well as maintaining your Mazda in A1 condition, you'll also be protecting your vehicle's outstanding resale value.

HELP IS AT HAND MAZDA ROADSIDE ASSISTANCE

Flat batteries, running out of fuel, flat tyres – everyone faces hiccups from time to time. When the unexpected happens, Mazda Roadside Assistance is there to keep you moving. You'll be covered 24 hours a day, 365 days a year, all around Australia. Better still, your Mazda will only be worked on by Mazda-approved technicians. Choose a Standard policy offering everything needed to get going again, or Premium with extras like accommodation, a rental car and vehicle recovery. Either can be purchased across the entire Mazda range. (Terms and conditions apply.)



BODY COLOURS



Crystal White Pearl Mica 🔳

Jet Black Mica



Blue Reflex Mica

Ceramic Metallic 🔳

INTERIOR TRIMS



Black cloth (Roadster)

Black cloth (RF)

Black leather§ (Roadster GT and RF GT)

At extra cost

- Chroma brown nappa leather only available with Crystal White Pearl Mica, Ceramic Metallic, Soul Red Metallic and Machine Grey Metallic exterior colours and black roof.
- § Leather interior includes some Maztex material on selected high impact surfaces.

All care is taken to ensure the accuracy of this brochure and availability of vehicles and features at the time of publication, however, to the extent permitted by law, Mazda Australia Pty Ltd will not be liable for any loss suffered or incurred by a purchaser or prospective purchaser if the content is inaccurate or not up to date, or if it withdraws any vehicles or features referred to in the brochure from the market. Mazda Australia Pty Ltd ABN 78 004 690 804. 211A Wellington Road, Mulgrave, Victoria, 3170. iPod is a trademark of Apple Inc., registered in the U.S. and other countries. Due to the nature of the printing process, colours may vary from those shown in this brochure. Ask your Dealer to show you a product sample.



Meteor Grey Mica (soft-top only)




Machine Grey Metallic[#]■ (RF only)



Tan leather§ (Roadster GT and RF GT)



Chroma brown nappa leather§ (RF GT)





8

MX-5



Twitter.com/ MazdaAus Instagram.com/ MazdaAus

Published November 2016. MAZ12016 126.006B

For further information visit mazda.com.au or Freecall 1800 034 411









I

MX-5

MAKE YOUR MAZDA EVEN MORE REWARDING

The Mazda MX-5 is Zoom-Zoom in its purest form, delivering an all-sensory thrill that's unique to the roadster driving experience. With the addition of Mazda Genuine Accessories, your MX-5 is even more captivating, and you protect its value. Styled to complement the existing design of the vehicle, they demonstrate exceptional quality, fit and safety, all backed by a Genuine Mazda Warranty. Mazda Genuine Accessories give you even more Zoom-Zoom.

FEATURED HERE Alloy accelerator pedal Alloy brake and clutch pedal Alloy foot rest Floor mats Scuff plates Welcome illumination



FRONT PARKING SENSORS Audio alerts warn you of obstructions at the front of your car whilst parking.

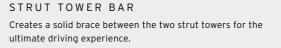


REAR PARKING SENSORS Park your MX-5 with ease. A warning tone helps prevent rear bumper damage by alerting you to obstacles.





WIND BLOCKER Reduce wind and noise in the cabin with this durable, seamlessly-integrated deflector. (Only available in soft-top)



WELCOME ILLUMINATION Welcome lighting radiates soft blue illumination from both foot wells, while select additions enhance the sense of occasion.



FRONT MUD GUARDS Keeps bodywork free of dirt and road grime.



REAR MUD GUARDS Stop mud and road grime collecting on the rear end of your car.



FLOOR MATS Protect your carpet with these high-quality, tailor-made branded floor mats. Fastening systems enhance safety.





SCUFF PLATES Guard your vehicle's doorsills from scratches and scuffs with this stylish protective plate.

KUROI SPORTS PACK

Give your MX-5 an even sportier edge with the Kuroi Sports Pack. Combined with the top down and the open road, these Genuine Accessories further enhance the ultimate driving experience. (Items sold individually)

FEATURED HERE

Air deflector Front under spoiler Protection film Rear lip spoiler Rear under spoiler Side under spoiler 16-inch black alloy wheels (soft-top only)







CARGO TRAY

A non-slip, custom-fitted tray to shield the cargo surface from liquids, dirt and scratches.



17-INCH BLACK ALLOY WHEELS Make a bold statement with these premium and stylish black alloy wheels.



SCREEN INTEGRATED PARKING CAMERA Visually assists with reversing by displaying rear camera image on the MZD Connect screen when reverse is selected.



SCREEN INTEGRATED PARKING SENSORS Adds a visual element to the audible front and rear parking sensors, with graphic guides appearing on the MZD Connect screen for added confidence:



MAZDA HIGH SPECIFICATION ALARM

For added security and peace of mind, this alarm includes auto arm/disarm, battery back-up siren, door, hot-wire, bonnet and impact protection. Microwave sensors help protect your vehicles interior with the roof up or down.

ALSO AVAILABLE

Alloy brake pedal (AT only) Audio retractable Lightning cable Audio retractable Micro USB cable Black wheel lock set Chrome wheel lock set Mazda retractable audio cable (3.5mm male-to-male) 17-inch black alloy wheels

SEE THE FULL RANGE OF MAZDA GENUINE ACCESSORIES AT MAZDA.COM.AU

*Compatible with vehicles fitted with MZD Connect screen only.

All care is taken to ensure the accuracy of this brochure and availability of items at the time of publication, however, to the extent permitted by law, Mazda Australia Pty Ltd will not be liable for any loss suffered or incurred by a purchaser or prospective purchaser if the content is inaccurate or not up to date, or if it withdraws any products in the brochure from the market. Specifications, features and availability may vary from State to State and may change without notice. Please refer to mazda.com.au or consult your Mazda Dealer prior to placing an order to ascertain current information on availability, specifications, features and prices. Mazda Australia Pty Ltd ABN 78 004 690 804, 211A Wellington Road, Mulgrave, Victoria 3170. All Mazda Genuine Accessories fitted at the point of sale of a new Mazda passenger vehicle are covered under the Mazda 3-year/unlimited kilometre warranty. Mazda Genuine Accessories fitted at the zotor of sale of a new Mazda 2-year or 40,000 kilometre warranty (whichever should occur first). Published December 2016. MAZ12939 126.007